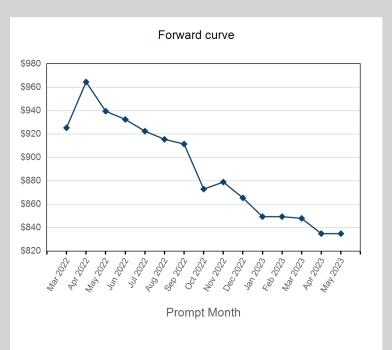
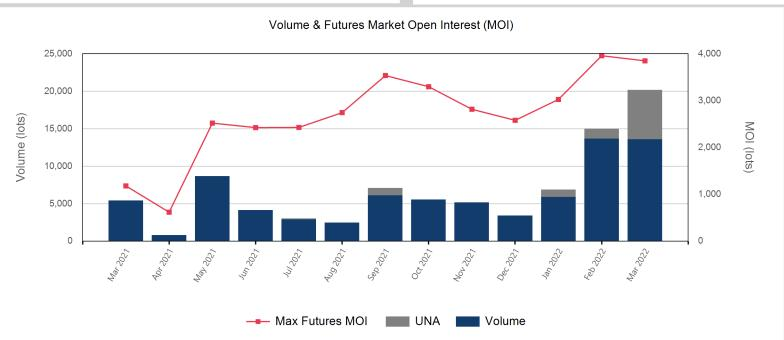
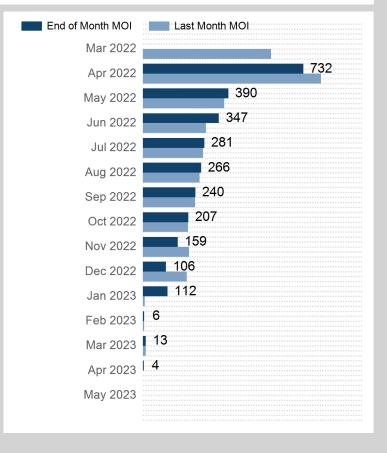


Trade date





Prompt Month	End of Month - Daily Settlement	Volume	End of Month MOI
Mar 2022	\$925.33	1,792	
Apr 2022	\$964.50	5,786	732
May 2022	\$939.50	3,546	390
Jun 2022	\$932.50	2,496	347
Jul 2022	\$922.50	48	281
Aug 2022	\$915.50	109	266
Sep 2022	\$911.50	5	240
Oct 2022	\$873.00	2,091	207
Nov 2022	\$879.00	2,020	159
Dec 2022	\$865.50	2,024	106
Jan 2023	\$849.50	219	112
Feb 2023	\$849.50		6
Mar 2023	\$848.00		13
Apr 2023	\$835.00	29	4
May 2023	\$835.00		

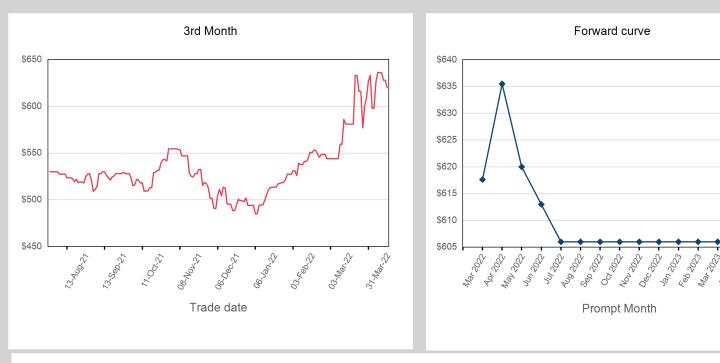


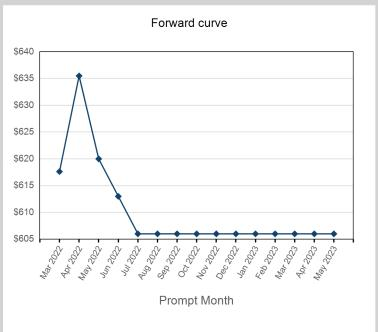
Front Month	
Average	\$906.38
Minimum	\$835.00
Maximum	\$950.00

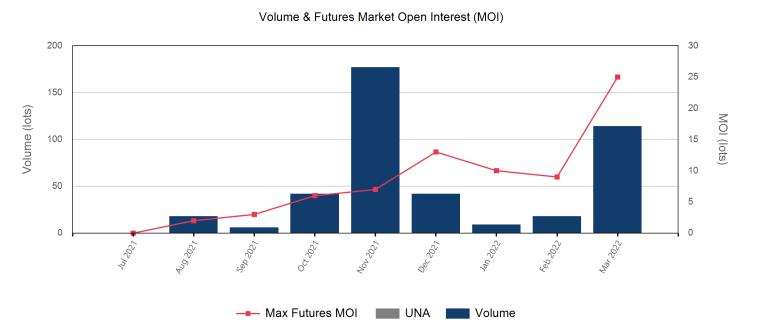
Volume (Excl UNA) - Mar 2022		
Lots	13,565	
Volume - Mar 2022		
Lots	20,165	
Tonnes	201,650	
Volume - Year To date		
Lots	42,017	
Tonnes	420,170	



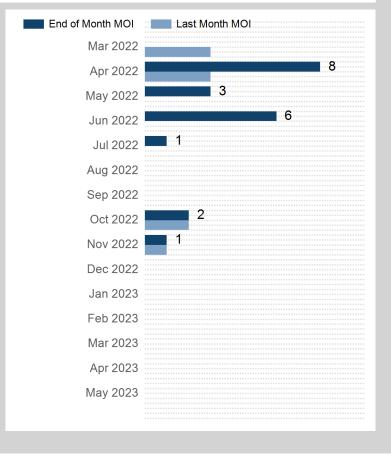








Prompt Month	End of Month - Daily Settlement	Volume	End of Month MOI
Mar 2022	\$617.63	3	
Apr 2022	\$635.50	45	8
May 2022	\$620.00	9	3
Jun 2022	\$613.00	45	6
Jul 2022	\$606.00	12	1
Aug 2022	\$606.00		
Sep 2022	\$606.00		
Oct 2022	\$606.00		2
Nov 2022	\$606.00		1
Dec 2022	\$606.00		
Jan 2023	\$606.00		
Feb 2023	\$606.00		
Mar 2023	\$606.00		
Apr 2023	\$606.00		
May 2023	\$606.00		



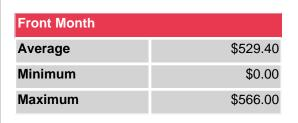
Front Month	
Average	\$606.27
Minimum	\$587.00
Maximum	\$630.00

Volume (Excl UNA) - Mar 2022		
Lots	114	
Volume - Mar 2022		
Lots	114	
Tonnes	1,140	
Volume - Year To date		
Lots	141	
Tonnes	1,410	









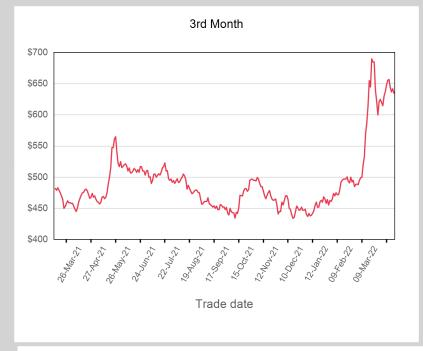
Volume (Excl UNA) - Mar 2022	
Lots	93
Volume - Mar 2022	
Lots	93
Tonnes	930
Volume - Year To dat	e
Lots	180
Tonnes	1,800

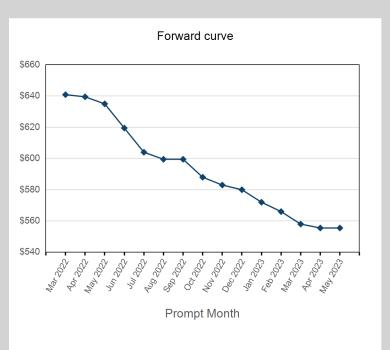
		Volume & Futures Market Open Interest (MOI)	
	200		35
			30
(S	150		25
e (lots	100		20 💆
Volume (lots)	100		20 MOI (lots)
>	50		10
			5
	0		0
		—— Max Futures MOI UNA Volume	

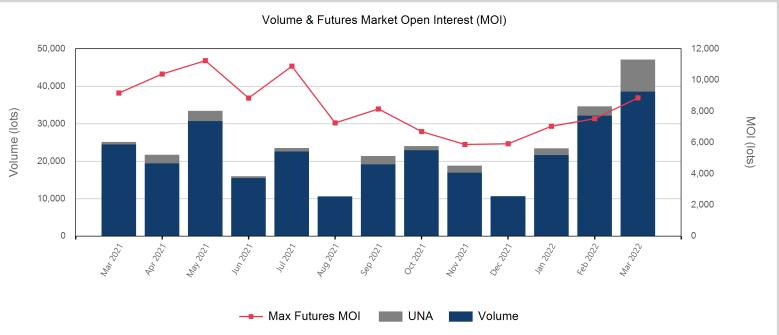
Prompt Month	End of Month - Daily Settlement	Volume	End of Month MOI
Mar 2022	\$548.11	18	
Apr 2022	\$577.50	21	4
May 2022	\$571.00	12	3
Jun 2022	\$566.00	15	3
Jul 2022	\$565.00	27	3
Aug 2022	\$565.00		
Sep 2022	\$565.00		2
Oct 2022	\$565.00		
Nov 2022	\$565.00		
Dec 2022	\$565.00		
Jan 2023	\$565.00		
Feb 2023	\$565.00		
Mar 2023	\$565.00		
Apr 2023	\$565.00		
May 2023	\$565.00		

End of Month MOI	Last Month MOI
Mar 2022	
Apr 2022	-4
May 2022	3
Jun 2022	3
Jul 2022	3
Aug 2022	
Sep 2022	2
Oct 2022	
Nov 2022	
Dec 2022	
Jan 2023	
Feb 2023	
Mar 2023	
Apr 2023	
May 2023	









Prompt Month	End of Month - Daily Settlement	Volume	End of Month MOI
Mar 2022	\$640.88	1,965	
Apr 2022	\$639.50	14,424	1,714
May 2022	\$635.00	13,672	2,810
Jun 2022	\$619.50	3,437	612
Jul 2022	\$604.00	1,792	364
Aug 2022	\$599.50	965	377
Sep 2022	\$599.50	649	358
Oct 2022	\$588.00	3,527	347
Nov 2022	\$583.00	3,276	381
Dec 2022	\$580.00	3,287	437
Jan 2023	\$572.00	29	75
Feb 2023	\$566.00	20	75
Mar 2023	\$558.00	14	75
Apr 2023	\$555.50	32	25
May 2023	\$555.50		

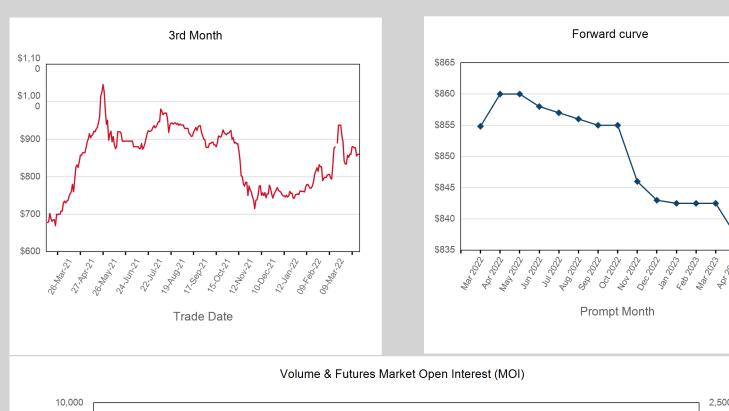
End of Month MOI	Last Month MOI
Mar 2022	
Apr 2022	1,714
May 2022	2,810
Jun 2022	612
Jul 2022	364
Aug 2022	377
Sep 2022	358
Oct 2022	347
Nov 2022	381
Dec 2022	437
Jan 2023	75
Feb 2023	75
Mar 2023	75
Apr 2023	25
May 2023	

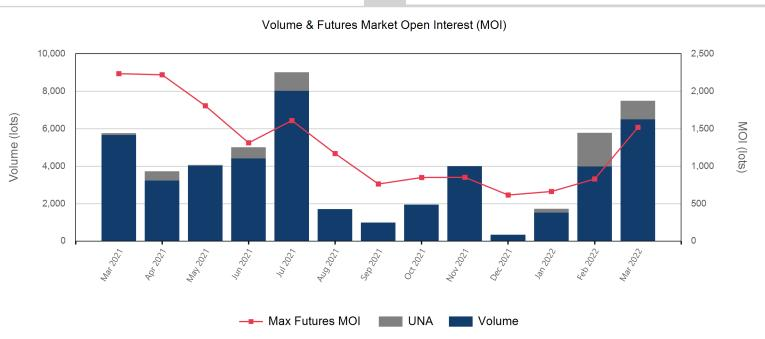
Front Month	
Average	\$641.91
Minimum	\$585.00
Maximum	\$700.00

Volume (Excl UNA) - Mar 2022		
Lots	38,539	
Values May 2000		
Volume - Mar 2022		
Lots	47,089	
Tonnes	470,890	
Volume - Year To date		
Lots	105,053	
Tonnes	1,050,530	

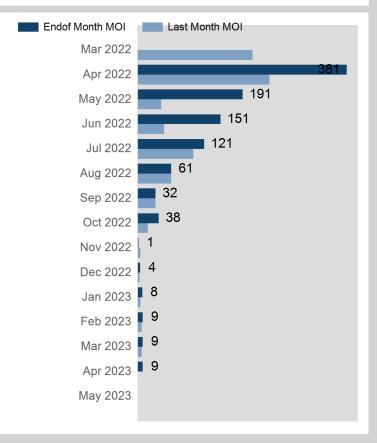








Prompt Month	End of Month - Daily Settlement	Volume	Endof Month MOI
Mar 2022	\$854.83	716	
Apr 2022	\$860.00	4,872	381
May 2022	\$860.00	863	191
Jun 2022	\$858.00	341	151
Jul 2022	\$857.00	477	121
Aug 2022	\$856.00	25	61
Sep 2022	\$855.00		32
Oct 2022	\$855.00	111	38
Nov 2022	\$846.00	12	1
Dec 2022	\$843.00	13	4
Jan 2023	\$842.50	18	8
Feb 2023	\$842.50	4	9
Mar 2023	\$842.50	22	9
Apr 2023	\$837.50	18	9
May 2023	\$837.50		



Front Month	
Average	\$865.49
Minimum	\$850.00
Maximum	\$897.50

Volume (Excl UNA) - Mar 2022		
Lots	6,492	
Volume - Mar 2022		
Lots	7,492	
Tonnes	74,920	
Volume - Year To date		
Lots	14,988	
Tonnes	149,880	





\$1,477.00

\$1,477.00

\$1,477.00

\$1,477.00

\$1,477.00

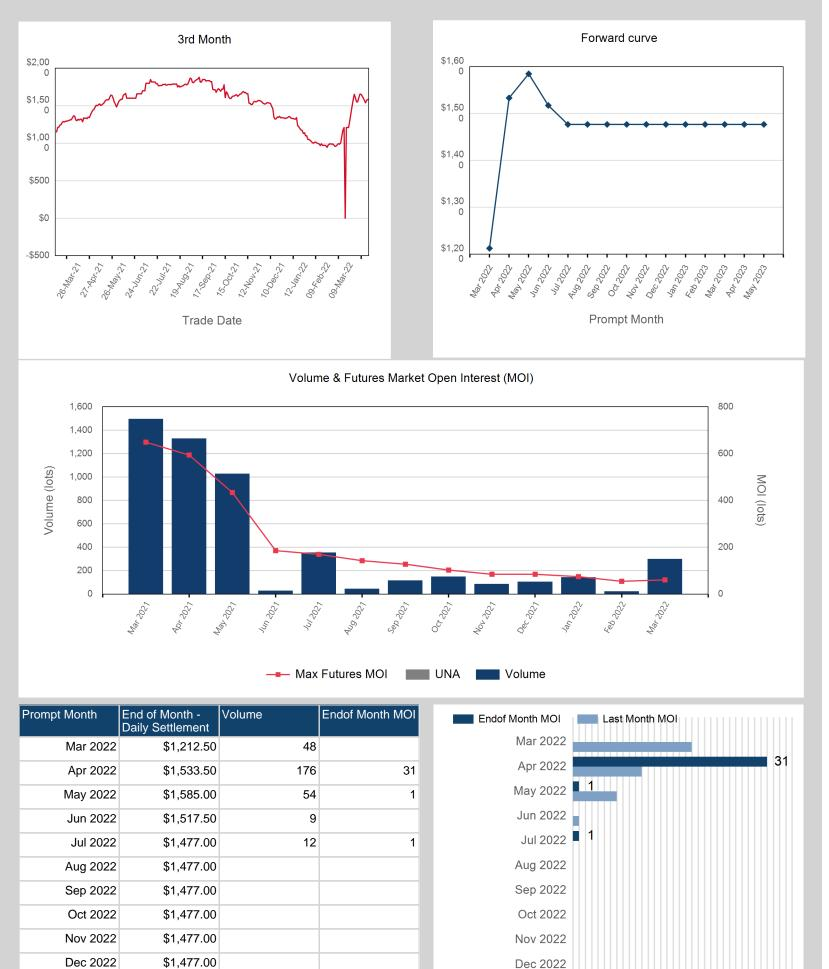
Jan 2023

Feb 2023

Mar 2023

Apr 2023

May 2023



Front Month	
Average	\$1,094.83
Minimum	\$0.00
Maximum	\$1,215.00

Volume (Excl UNA) - Mar 2022		
Lots	2	299
	·	
Volume - Mar 2022		
Lots	2	299
Short tons	2,9	990
Volume - Year To date		
Lots		167
Short tons	4,6	370

# © The London Metal Exchange - An HKEX Company. 10 Finsbury Square, London EC2A 1AJ

Jan 2023

Feb 2023

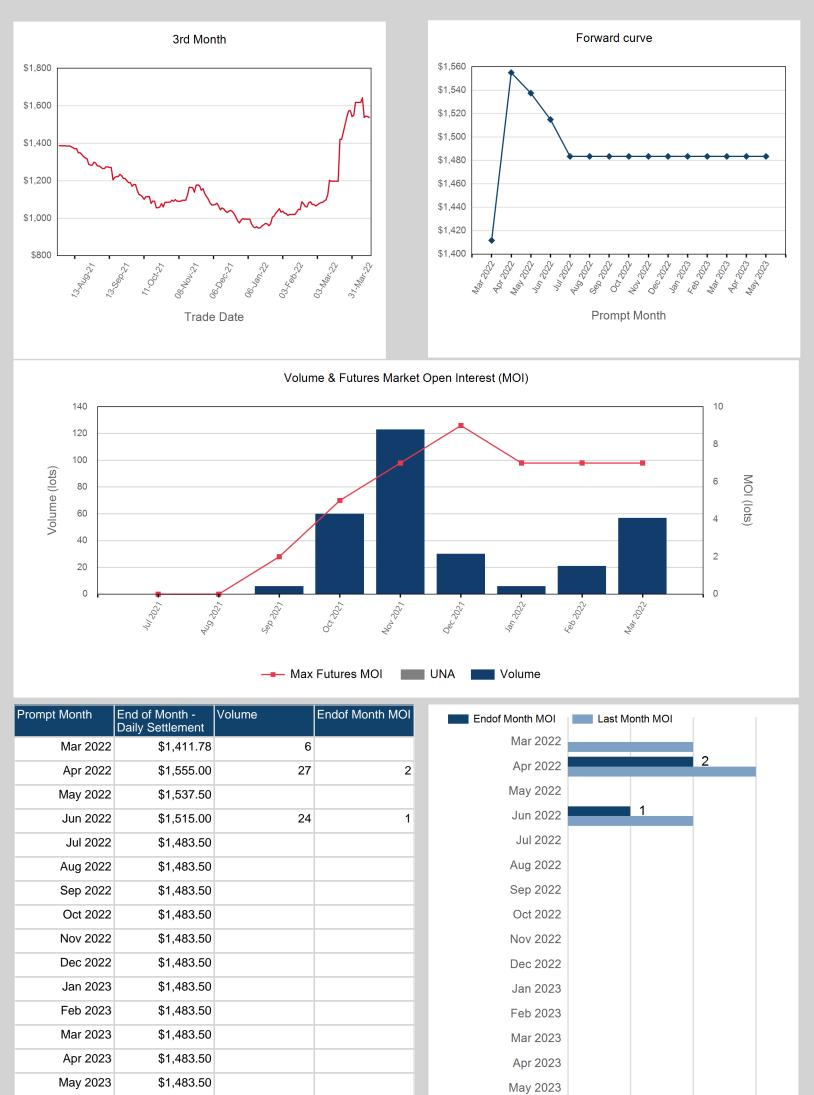
Mar 2023

Apr 2023

May 2023







Front Month	
Average	\$1,369.77
Minimum	\$1,260.00
Maximum	\$1,450.50

Volume (Excl UNA) - Mar 2022		
Lots	57	
Volume - Mar 2022		
Lots	57	
Tonnes	570	
Volume - Year To date		
Lots	84	
Tonnes	840	