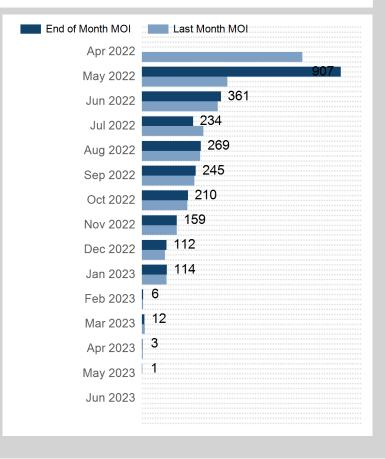


Prompt Month	End of Month - Daily Settlement	Volume	End of Month MOI
Apr 2022	\$935.79	520	
May 2022	\$835.00	2,381	907
Jun 2022	\$823.00	535	361
Jul 2022	\$820.00	766	234
Aug 2022	\$813.00	639	269
Sep 2022	\$806.50	628	245
Oct 2022	\$800.00	6	210
Nov 2022	\$796.00	37	159
Dec 2022	\$794.00	15	112
Jan 2023	\$791.00	13	114
Feb 2023	\$789.00	6	6
Mar 2023	\$789.00	8	12
Apr 2023	\$789.00	8	3
May 2023	\$788.50	14	1
Jun 2023	\$788.50		

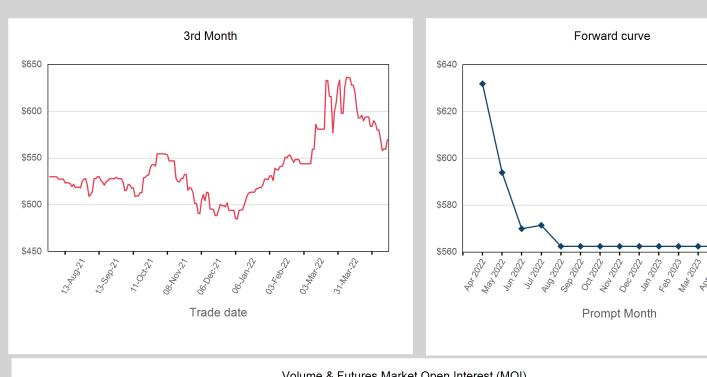


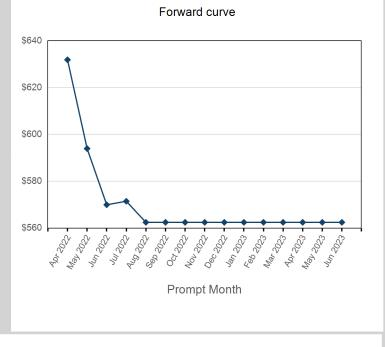
Front Month	
Average	\$939.75
Minimum	\$930.00
Maximum	\$950.00

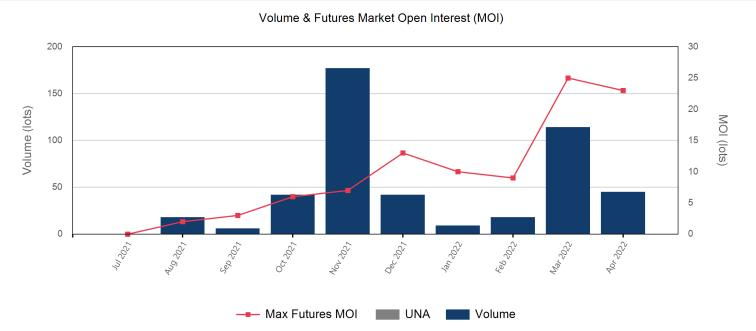
Volume (Excl UNA) - Apr 2022		
Lots	5,576	
Volume - Apr 2022		
Lots	5,576	
Tonnes	55,760	
Volume - Year To date		
Lots	47,593	
Tonnes	475.930	



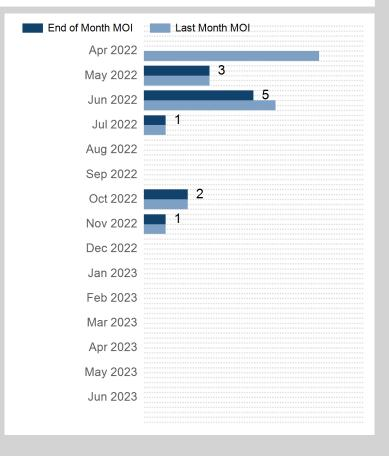








Prompt Month	Daily Settlement	volume	MOI
Apr 2022	\$631.90		
May 2022	\$594.00	6	3
Jun 2022	\$570.00	39	5
Jul 2022	\$571.50		1
Aug 2022	\$562.50		
Sep 2022	\$562.50		
Oct 2022	\$562.50		2
Nov 2022	\$562.50		1
Dec 2022	\$562.50		
Jan 2023	\$562.50		
Feb 2023	\$562.50		
Mar 2023	\$562.50		
Apr 2023	\$562.50		
May 2023	\$562.50		
Jun 2023	\$562.50		



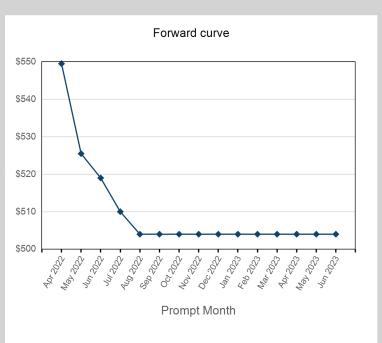
Front Month	
Average	\$630.13
Minimum	\$621.00
Maximum	\$640.50

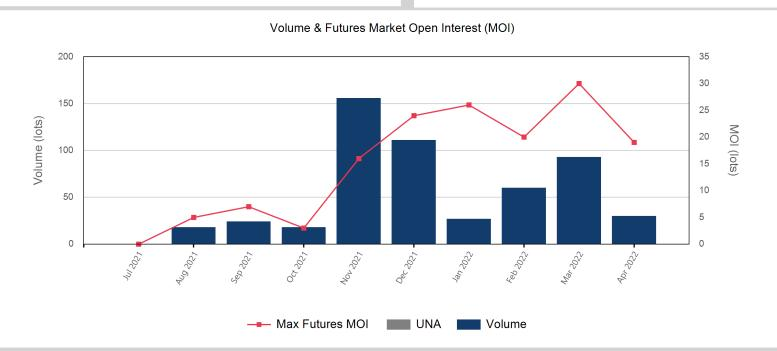
Volume (Excl UNA) - Apr 2022		
Lots	45	
Volume - Apr 2022		
Lots	45	
Tonnes	450	
Volume - Year To dat	e	
Lots	186	
Tonnes	1,860	











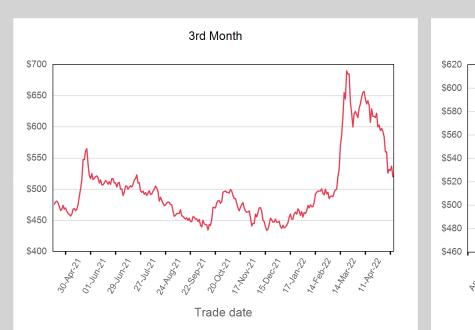
Prompt Month	End of Month - Daily Settlement	Volume	End of Month MOI
Apr 2022	\$549.50		
May 2022	\$525.50	15	3
Jun 2022	\$519.00		3
Jul 2022	\$510.00	12	6
Aug 2022	\$504.00	3	1
Sep 2022	\$504.00		2
Oct 2022	\$504.00		
Nov 2022	\$504.00		
Dec 2022	\$504.00		
Jan 2023	\$504.00		
Feb 2023	\$504.00		
Mar 2023	\$504.00		
Apr 2023	\$504.00		
May 2023	\$504.00		
Jun 2023	\$504.00		

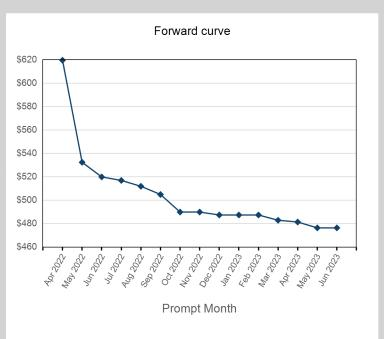
Apr 2022 May 2022 Jun 2022 Jul 2022 Aug 2022 Cott 2022 Nov 2022 Dec 2022 Jan 2023 Feb 2023 Mar 2023 Apr 2023 May 2023 Jun 2023 Jun 2023 Jun 2023 Jun 2023 Jun 2023 Jun 2023	End of Month MOI	Last Month MOI
Jun 2022 Jul 2022 Aug 2022 Oct 2022 Nov 2022 Dec 2022 Jan 2023 Feb 2023 Mar 2023 Apr 2023 May 2023 Jun 2023 Jun 2023 Jun 2023 Jun 2023	Apr 2022	
Jul 2022 Aug 2022 Sep 2022 Oct 2022 Nov 2022 Dec 2022 Jan 2023 Feb 2023 Mar 2023 Apr 2023 May 2023 Jun 2023 Jun 2023	May 2022	3
Aug 2022 1 Sep 2022 2 Oct 2022 Nov 2022 Dec 2022 Jan 2023 Feb 2023 Mar 2023 Apr 2023 May 2023 Jun 2023 Jun 2023	Jun 2022	3
Sep 2022 2 Oct 2022 Nov 2022 Dec 2022 Jan 2023 Feb 2023 Mar 2023 Apr 2023 May 2023 Jun 2023 Jun 2023	Jul 2022	6
Oct 2022 Nov 2022 Dec 2022 Jan 2023 Feb 2023 Mar 2023 Apr 2023 May 2023 Jun 2023	Aug 2022	
Nov 2022 Dec 2022 Jan 2023 Feb 2023 Mar 2023 Apr 2023 May 2023 Jun 2023	Sep 2022	2
Dec 2022 Jan 2023 Feb 2023 Mar 2023 Apr 2023 May 2023 Jun 2023	Oct 2022	
Jan 2023 Feb 2023 Mar 2023 Apr 2023 May 2023 Jun 2023	Nov 2022	
Feb 2023 Mar 2023 Apr 2023 May 2023 Jun 2023	Dec 2022	
Mar 2023 Apr 2023 May 2023 Jun 2023	Jan 2023	
Apr 2023 May 2023 Jun 2023	Feb 2023	
May 2023 Jun 2023	Mar 2023	
Jun 2023	Apr 2023	
	May 2023	
	Jun 2023	

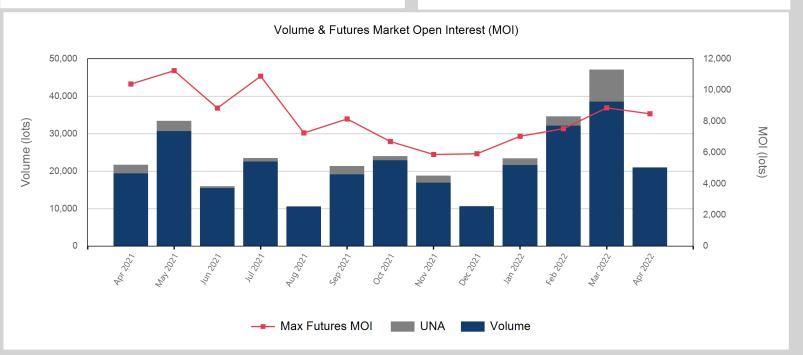
\$557.76
\$542.00
\$571.00

Volume (Excl UNA) - Apr 2022		
Lots	30	
Volume - Apr 2022		
Lots	30	
Tonnes	300	
Volume - Year To date		
Lots	210	
Tonnes	2,100	

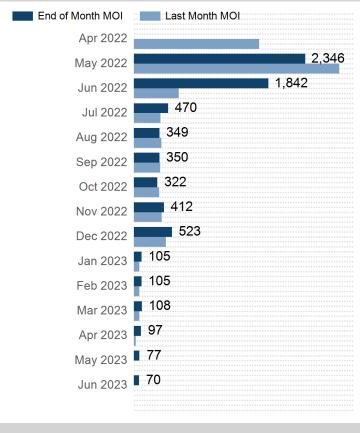






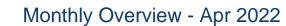


Prompt Month	End of Month - Daily Settlement	Volume	End of Month MOI
Apr 2022	\$619.64	2,011	
May 2022	\$532.50	7,250	2,346
Jun 2022	\$520.00	7,721	1,842
Jul 2022	\$517.00	880	470
Aug 2022	\$512.00	216	349
Sep 2022	\$505.00	392	350
Oct 2022	\$490.00	431	322
Nov 2022	\$490.00	483	412
Dec 2022	\$487.50	297	523
Jan 2023	\$487.50	219	105
Feb 2023	\$487.50	241	105
Mar 2023	\$483.00	229	108
Apr 2023	\$481.50	233	97
May 2023	\$476.50	224	77
Jun 2023	\$476.50	210	70

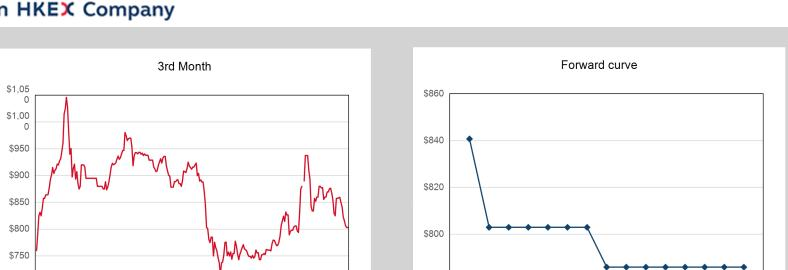


Front Month	
Average	\$631.19
Minimum	\$618.00
Maximum	\$640.00

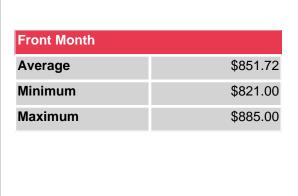
Volume (Excl UNA) - Apr 2022				
Lots	20,987			
Volume - Apr 2022				
Lots	21,037			
Tonnes	210,370			
Volume - Year To da	te			
Lots	126,090			
Tonnes	1,260,900			







\$780



						Volume	& Future	es Marke	t Open I	nterest	(MOI)					
	10,000														2,500	
	8,000	•	1											ı	2,000	
(lots)	6,000														1,500	MO
Volume (lots)	4,000			Ť				_						•	1,000	MOI (lots)
	2,000														500	
	0										\sim	\sim			0	
		\$ 10° 50° 50° 50° 50° 50° 50° 50° 50° 50° 5	16 CO	4m 2027	44/20/2	Nug 20	56.05 do	00°00	200	200	194 SO	20298	700	10 × 20		
		· ·	4	,		Y	-,	-		~	•		-	`		
					-	Max Fu	ıtures M	OI 🔳	■ UNA		Volume					

Volume (Excl UNA) - Apr 2022		
Lots	1,541	
Volume - Apr 2022		
Lots	1,741	
Tonnes	17,410	
Volume - Year To dat	e	
Lots	16,729	
Tonnes	167 200	

	End of Month - Daily Settlement	Volume	Endof Month MOI
Apr 2022	\$840.75	450	
May 2022	\$803.00	373	193
Jun 2022	\$803.00	814	148
Jul 2022	\$803.00	6	120
Aug 2022	\$803.00		61
Sep 2022	\$803.00	4	33
Oct 2022	\$803.00	6	36
Nov 2022	\$786.00	27	11
Dec 2022	\$786.00	23	9
Jan 2023	\$786.00	5	7
Feb 2023	\$786.00	4	9
Mar 2023	\$786.00	4	11
Apr 2023	\$786.00	12	12
May 2023	\$786.00	13	5
Jun 2023	\$786.00		

Trade Date

Apr 2022 May 2022 193 148	
140	
148	
Jun 2022	
Jul 2022 120	
Aug 2022 61	
Sep 2022 33	
Oct 2022 36	
Nov 2022 11	
Dec 2022 9	
Jan 2023 7	
Feb 2023 9	
Mar 2023 11	
Apr 2023 12	
May 2023 I 5	
Jun 2023	

Prompt Month

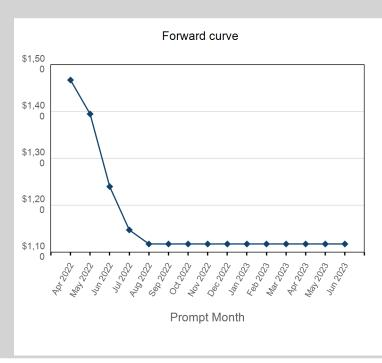
© The London Metal Exchange - An HKEX Company. 10 Finsbury Square, London EC2A 1AJ

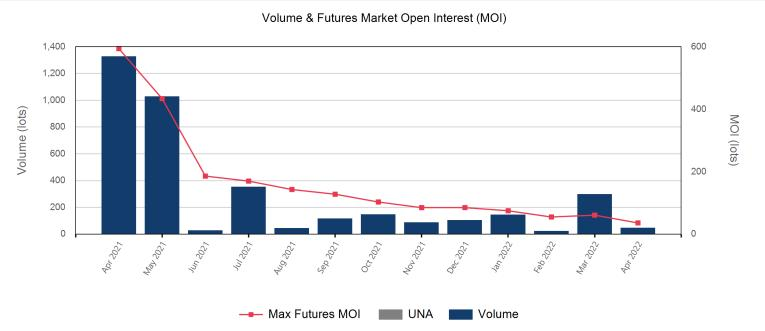
The information contained within this presentation is for illustrative and educational purposes only and should not be relied upon in making any investment decision. The past performance of any commodity, derivative or other product referred to in the presentation cannot be relied upon as a guide to its future performance. Whilst every effort has been made to ensure the information is up-to-date and correct, the LME cannot guarantee that it is completely accurate and free from human error. The information is published "as is" without any warranty of any kind, express or implied, as to accuracy of the information and the LME shall not be liable for any losses or damage that may result from use of the presentation as a consequence of any inaccuracies in, or any omissions from, the information which it may contain. The information may not be reproduced, distributed or transmitted to any other person or incorporated in any way into another publication or other material.



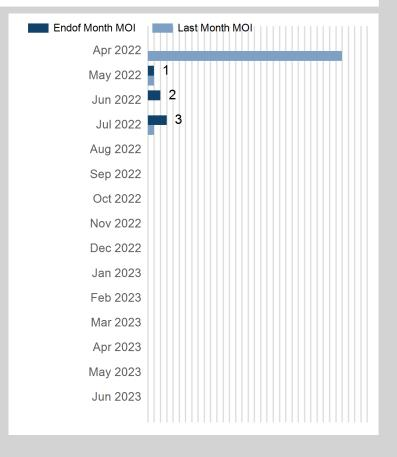








Prompt Month	End of Month - Daily Settlement	Volume	Endof Month MOI
Apr 2022	\$1,467.50	15	
May 2022	\$1,395.00	6	1
Jun 2022	\$1,240.00	12	2
Jul 2022	\$1,147.50	15	3
Aug 2022	\$1,117.50		
Sep 2022	\$1,117.50		
Oct 2022	\$1,117.50		
Nov 2022	\$1,117.50		
Dec 2022	\$1,117.50		
Jan 2023	\$1,117.50		
Feb 2023	\$1,117.50		
Mar 2023	\$1,117.50		
Apr 2023	\$1,117.50		
May 2023	\$1,117.50		
Jun 2023	\$1,117.50		



Front Month	
Average	\$1,482.97
Minimum	\$1,445.50
Maximum	\$1,545.00

Volume (Excl UNA) - Apr 2022		
Lots	48	
Volume - Apr 2022		
Lots	48	
Short tons	480	
Volume - Year To dat	te	
Lots	515	
Short tons	5,150	





Mar 2023

Apr 2023

May 2023

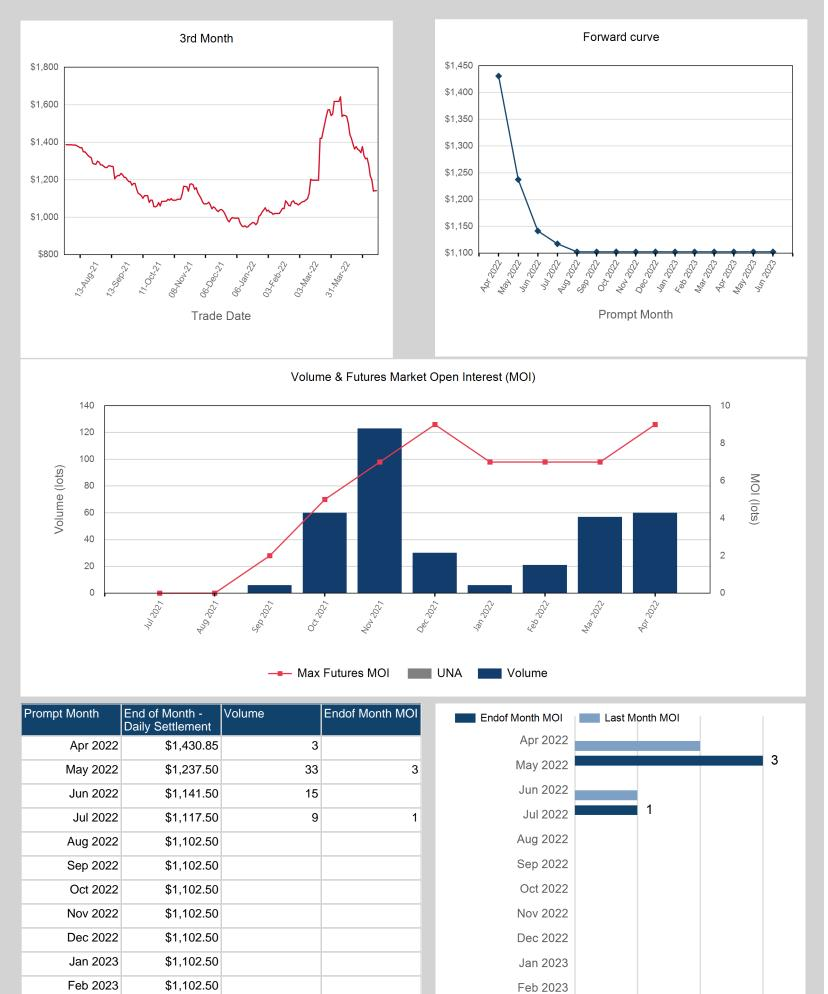
Jun 2023

\$1,102.50

\$1,102.50

\$1,102.50

\$1,102.50



Front Month	
Average	\$1,460.57
Minimum	\$1,430.85
Maximum	\$1,554.00

Volume (Excl UNA) - Apr 2022		
Lots	60	
Volume - Apr 2022		
Lots	60	
Tonnes	600	
Volume - Year To dat	e	
Lots	144	
Tonnes	1,440	

© The London Metal Exchange - An HKEX Company. 10 Finsbury Square, London EC2A 1AJ

Mar 2023

Apr 2023

May 2023

Jun 2023