

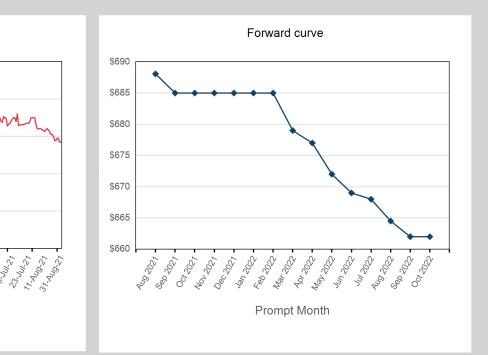


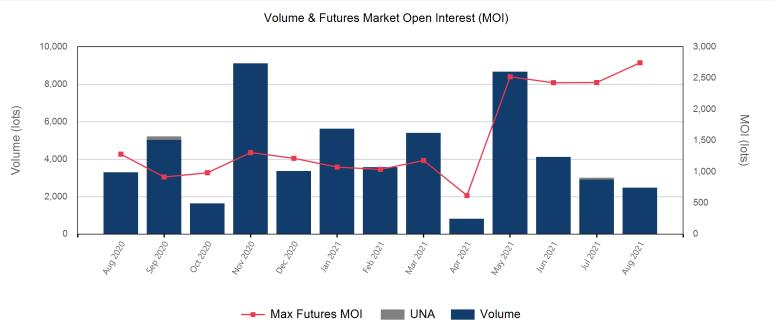
\$800

\$700

\$600

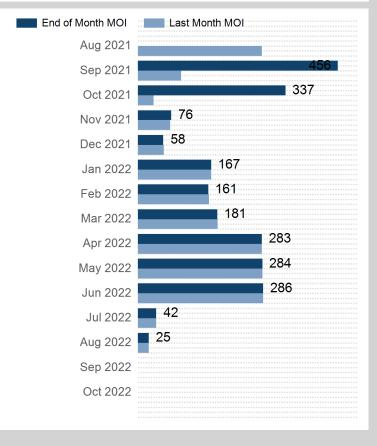
\$500





Prompt Month	End of Month - Daily Settlement	Volume	End of Month MOI
Aug 2021	\$688.07	408	
Sep 2021	\$685.00	1,101	456
Oct 2021	\$685.00	914	337
Nov 2021	\$685.00	24	76
Dec 2021	\$685.00	2	58
Jan 2022	\$685.00		167
Feb 2022	\$685.00	6	161
Mar 2022	\$679.00	6	181
Apr 2022	\$677.00		283
May 2022	\$672.00	3	284
Jun 2022	\$669.00	6	286
Jul 2022	\$668.00		42
Aug 2022	\$664.50		25
Sep 2022	\$662.00		
Oct 2022	\$662.00		

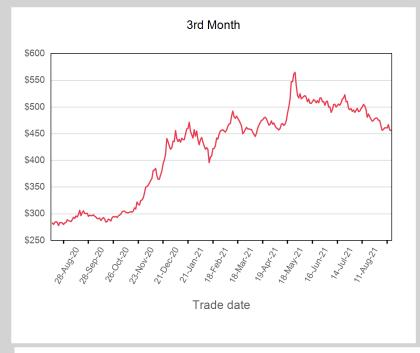
Trade date

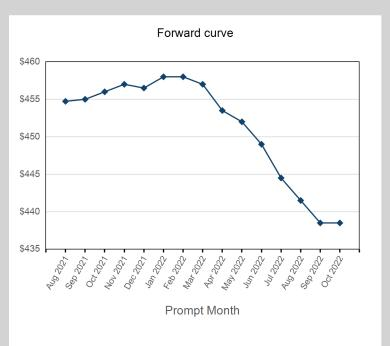


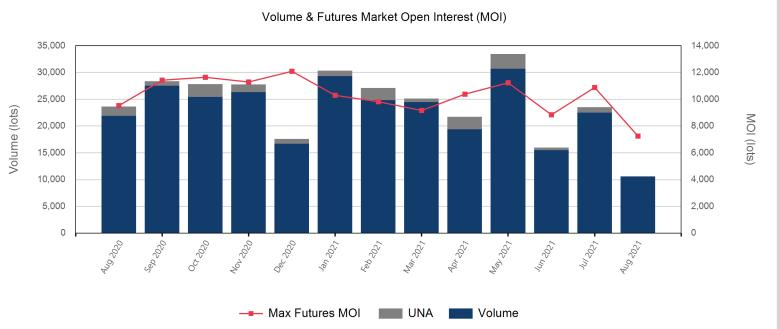
Front Month	
Average	\$696.00
Minimum	\$687.50
Maximum	\$719.00

Volume (Excl UNA) - Aug 2021			
Lots	2,470		
Volume - Aug 2021			
Lots	2,470		
Tonnes	24,700		
Volume - Year To date			
Lots	33,632		
Tonnes	336,320		

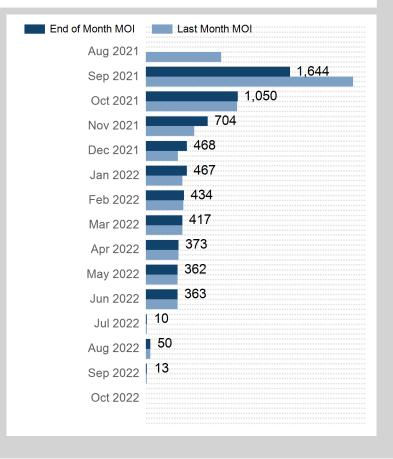








Prompt Month	End of Month - Daily Settlement	Volume	End of Month MOI
Aug 2021	\$454.73	335	
Sep 2021	\$455.00	7,140	1,644
Oct 2021	\$456.00	1,450	1,050
Nov 2021	\$457.00	925	704
Dec 2021	\$456.50	485	468
Jan 2022	\$458.00	150	467
Feb 2022	\$458.00	18	434
Mar 2022	\$457.00	17	417
Apr 2022	\$453.50		373
May 2022	\$452.00	3	362
Jun 2022	\$449.00	9	363
Jul 2022	\$444.50	4	10
Aug 2022	\$441.50		50
Sep 2022	\$438.50	6	13
Oct 2022	\$438.50		



Front Month	
Average	\$461.68
Minimum	\$454.50
Maximum	\$479.00

Volume (Excl UNA) - Aug 2021			
Lots	10,542		
Volume - Aug 2021			
Lots	10,542		
Tonnes	105,420		
Volume - Year To date			
Lots	187,586		
Tonnes	1,875,860		





\$893.50

\$893.00

\$892.50

\$892.00

\$891.50

\$891.50

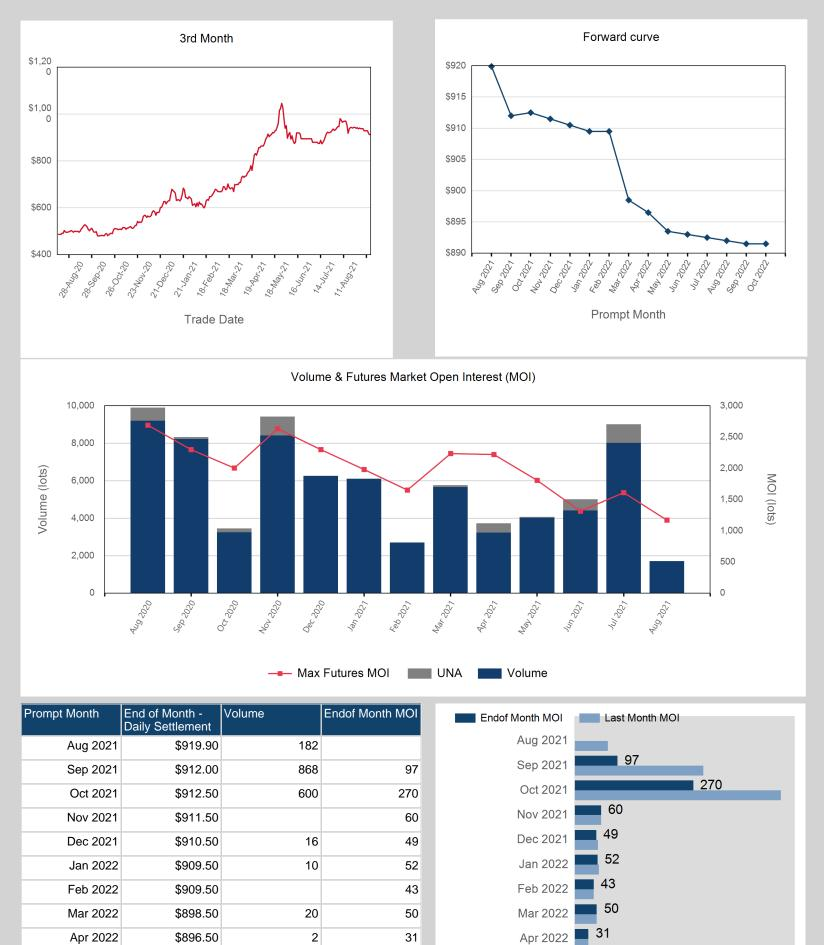
May 2022 Jun 2022

Jul 2022

Aug 2022

Sep 2022

Oct 2022



31

7

6

Front Month	
Average	\$928.97
Minimum	\$914.50
Maximum	\$950.00

Volume (Excl UNA) - Aug 2021		
Lots	1,704	
Volume - Aug 2021		
Volume - Aug 2021		
Lots	1,704	
Tonnes	17,040	
Volume - Year To da	te	
Lots	38,075	
Tonnes	380.750	

© The London Metal Exchange - An HKEX Company. 10 Finsbury Square, London EC2A 1AJ

May 2022

Jun 2022

Jul 2022

Aug 2022

Sep 2022

Oct 2022

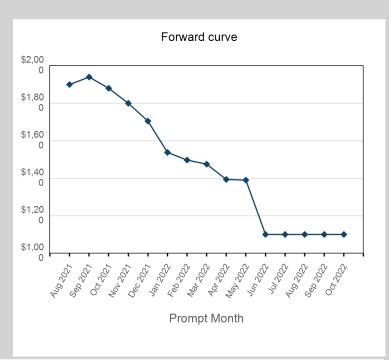
31

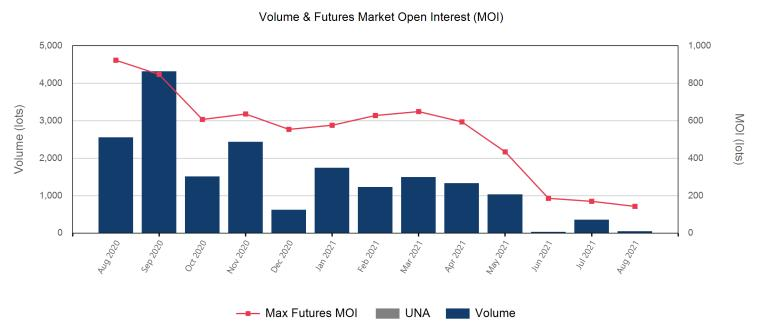
Front Month



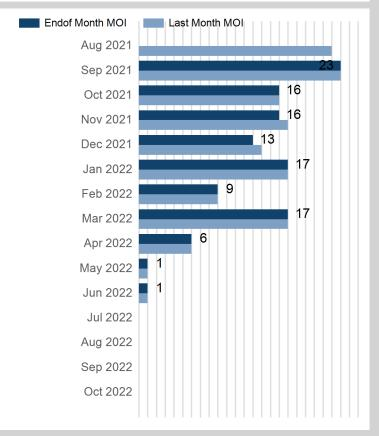








Prompt Month	End of Month - Daily Settlement	Volume	Endof Month MOI
Aug 2021	\$1,900.00		
Sep 2021	\$1,940.00		23
Oct 2021	\$1,880.00	27	16
Nov 2021	\$1,800.00	9	16
Dec 2021	\$1,705.00	9	13
Jan 2022	\$1,537.50		17
Feb 2022	\$1,497.00		9
Mar 2022	\$1,475.00		17
Apr 2022	\$1,393.50		6
May 2022	\$1,390.00		1
Jun 2022	\$1,100.00		1
Jul 2022	\$1,100.00		
Aug 2022	\$1,100.00		
Sep 2022	\$1,100.00		
Oct 2022	\$1,100.00		

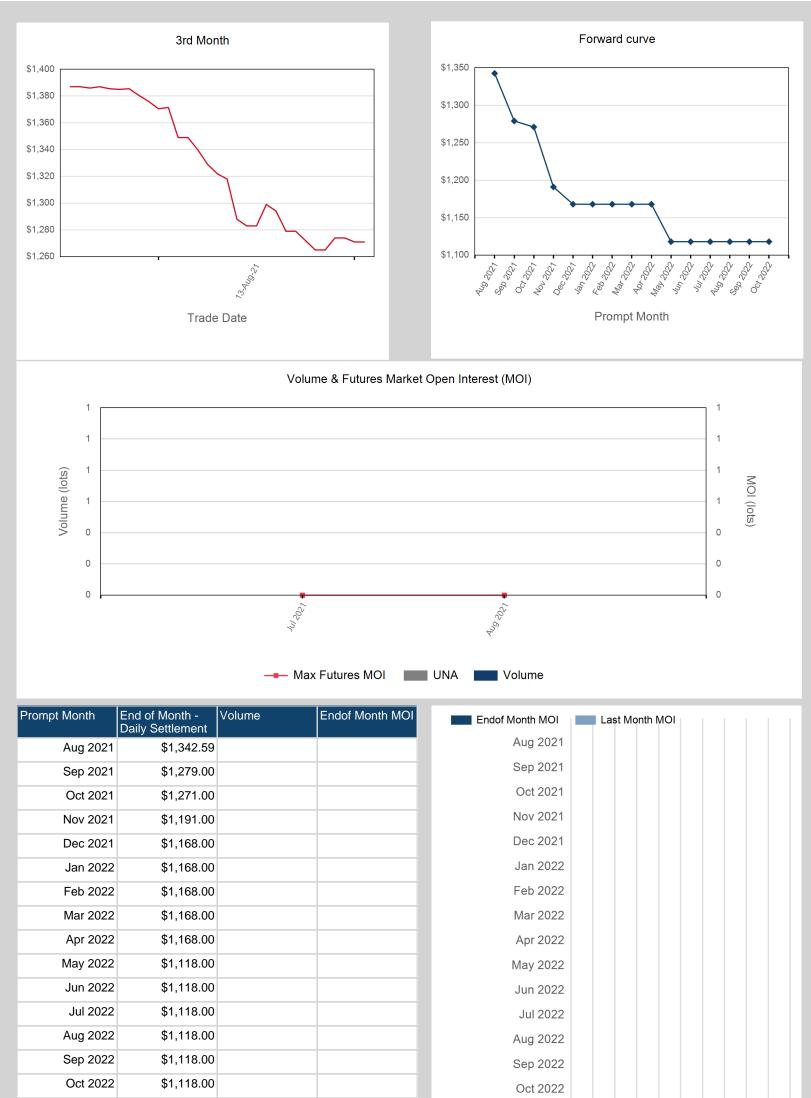


Average	\$1,896.26
Minimum	\$1,855.00
Maximum	\$1,909.00

Volume (Excl UNA) - Aug 2021		
Lots	45	
Volume - Aug 2021		
Lots	45	
Short tons	450	
Volume - Year To date		
Lots	7,251	
Short tons	72,510	





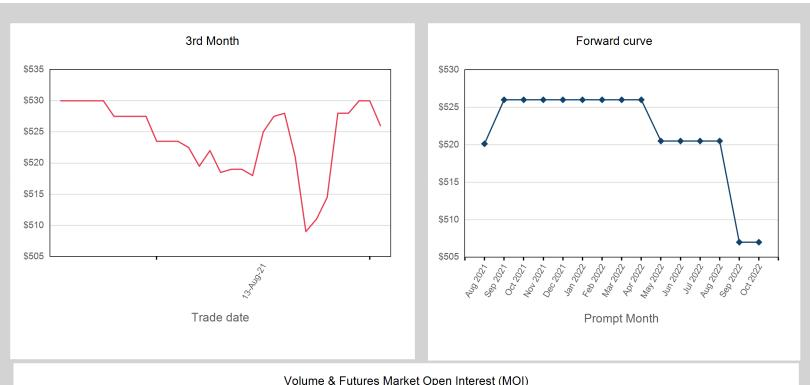


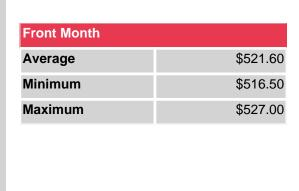
Front Month	
Average	\$1,350.27
Minimum	\$1,336.00
Maximum	\$1 379 50

Volume (Excl UNA) - Aug 2021		
Lots	0	
Volume - Aug 2021		
Lots	0	
Tonnes	0	
Volume - Year To date		
Lots	0	
Tonnes	0	









 <u> </u>	2
	2 <u>M</u> O
	2 MOI (lots)
	1
1,950,1	. 0

UNA Volume

Max Futures MOI

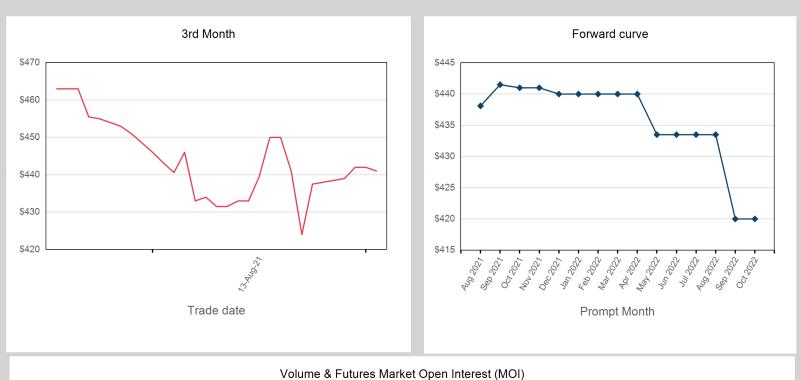
Volume (Excl UNA) - Aug 2021	
Lots	18
Volume - Aug 2021	
Lots	18
Tonnes	180
Volume - Year To date	
Lots	18
Tonnes	180

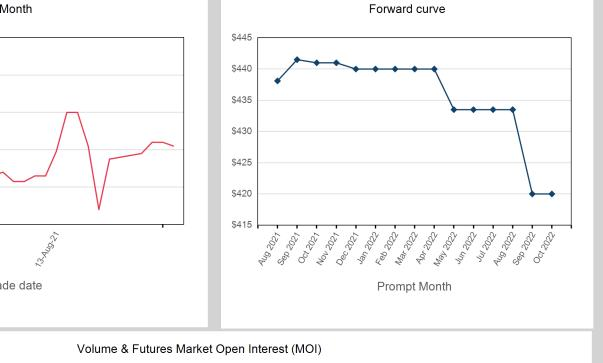
Prompt Month	End of Month - Daily Settlement	Volume	End of Month MOI
Aug 2021	\$520.13	6	
Sep 2021	\$526.00		
Oct 2021	\$526.00		
Nov 2021	\$526.00	12	1
Dec 2021	\$526.00		
Jan 2022	\$526.00		
Feb 2022	\$526.00		
Mar 2022	\$526.00		
Apr 2022	\$526.00		
May 2022	\$520.50		
Jun 2022	\$520.50		
Jul 2022	\$520.50		
Aug 2022	\$520.50		
Sep 2022	\$507.00		
Oct 2022	\$507.00		

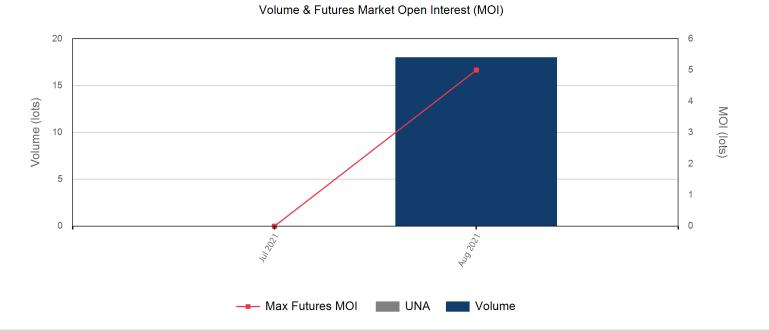
End of Month MOI	Last Month MOI
Aug 2021	
Sep 2021	
Oct 2021	
Nov 2021	1
Dec 2021	
Jan 2022	
Feb 2022	
Mar 2022	
Apr 2022	
May 2022	
Jun 2022	
Jul 2022	
Aug 2022	
Sep 2022	
Oct 2022	











Prompt Month	End of Month - Daily Settlement	Volume	End of Month MOI
Aug 2021	\$438.10		
Sep 2021	\$441.50	18	5
Oct 2021	\$441.00		
Nov 2021	\$441.00		
Dec 2021	\$440.00		
Jan 2022	\$440.00		
Feb 2022	\$440.00		
Mar 2022	\$440.00		
Apr 2022	\$440.00		
May 2022	\$433.50		
Jun 2022	\$433.50		
Jul 2022	\$433.50		
Aug 2022	\$433.50		
Sep 2022	\$420.00		
Oct 2022	\$420.00		

End of Month MOI	Last Month MOI
Aug 2021	
Sep 2021	5
Oct 2021	
Nov 2021	
Dec 2021	
Jan 2022	
Feb 2022	
Mar 2022	
Apr 2022	
May 2022	
Jun 2022	
Jul 2022	
Aug 2022	
Sep 2022	
Oct 2022	

Front Month	
Average	\$437.08
Minimum	\$431.50
Maximum	\$442.00

Monthly Overview - Aug 2021

Volume (Excl UNA) - Aug 2021		
Lots	18	
Volume - Aug 2021		
Lots	18	
Tonnes	180	
Volume - Year To date		
Lots	18	
Tonnes	180	