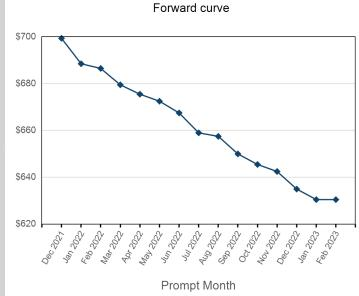
### **LME Steel Rebar**

# An HKEX Company

#### Monthly Overview - Dec 2021



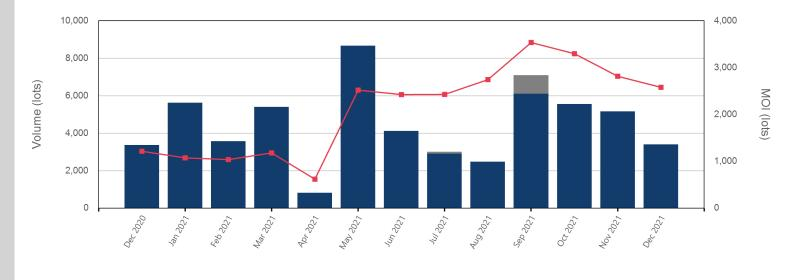


Front Month	
Average	\$697.95
Minimum	\$685.50
Maximum	\$712.50

Volume (Excl UNA)	- Dec 2021
Lots	3,397
Volume - Dec 2021	
Lots	3,397
Tonnes	33,970

Volume - Year To dat	te
Lots	
Tonnes	

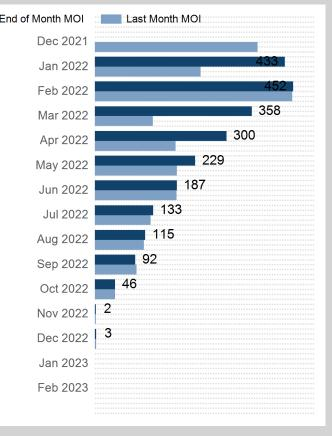




- Max Futures MOI

	Vo	lume

Prompt Month	End of Month - Daily Settlement	Volume	End of Month MOI
Dec 2021	\$699.36	448	
Jan 2022	\$688.50	637	433
Feb 2022	\$686.50	1,158	452
Mar 2022	\$679.50	510	358
Apr 2022	\$675.50	462	300
May 2022	\$672.50	128	229
Jun 2022	\$667.50	6	187
Jul 2022	\$659.00	15	133
Aug 2022	\$657.50	6	115
Sep 2022	\$650.00	21	92
Oct 2022	\$645.50		46
Nov 2022	\$642.50		2
Dec 2022	\$635.00	6	3
Jan 2023	\$630.50		
Feb 2023	\$630.50		



© The London Metal Exchange - An HKEX Company. 10 Finsbury Square, London EC2A 1AJ



## LME Steel Scrap CFR Taiwan (Argus)

### Monthly Overview - Dec 2021



Front Month	
Average	\$449.60
Minimum	\$445.00
Maximum	\$458.00

Volume (Excl UNA)	- Dec 2021
Lots	11
Volume - Dec 2021	
Lots	11
Tonnes	1,11

Dec 2022

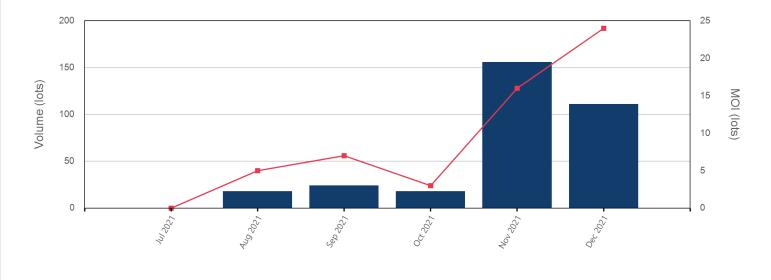
CCD-10N

Jan 2023

| 14

Volume - Year To dat	e
Lots	
Tonnes	





Max Futures MOI UNA

ION	End of Month N	End of Month MOI	Volume	End of Month - Daily Settlement	Prompt Month
21	Dec 202			\$448.50	Dec 2021
2	Jan 2022	14	63	\$438.50	Jan 2022
)	Feb 2022	2	18	\$432.00	Feb 2022
	Mar 2022	1	15	\$428.50	Mar 2022
	Apr 2022	1	9	\$425.00	Apr 2022
	May 2022			\$400.00	May 2022
	Jun 2022			\$400.00	Jun 2022
	Jul 2022			\$400.00	Jul 2022
	Aug 2022			\$400.00	Aug 2022
	Sep 2022	2	6	\$398.00	Sep 2022
	Oct 2022			\$387.00	Oct 2022
	Nov 2022			\$387.00	Nov 2022
	Dec 2022			\$387.00	Dec 2022
	Jan 2023			\$380.50	Jan 2023
	Feb 2023			\$380.50	Feb 2023

#### © The London Metal Exchange - An HKEX Company. 10 Finsbury Square, London EC2A 1AJ

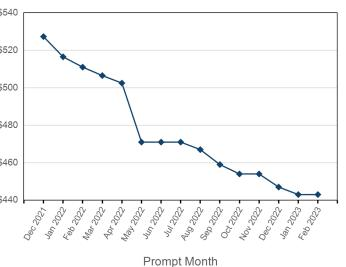
Volume



## LME Steel Scrap CFR India (Platts)

#### Monthly Overview - Dec 2021



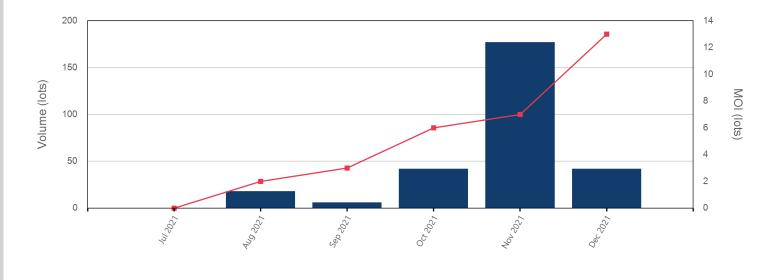


Front Month \$530.23 Average **Minimum** \$527.30 \$536.00 Maximum

Volume (Excl UNA) - De	ec 2021
Lots	42
Volume - Dec 2021	
Lots	42
Tonnes	420

Volume - Year To date	
Lots	
Tonnes	





UNA

Volume

Max Futures MOI

End of Month N	nd of Month Ol	Volume	End of Month - Daily Settlement	Prompt Month
Dec 2		9	\$527.30	Dec 2021
Jan 2	3	18	\$516.50	Jan 2022
Feb 2	1	6	\$511.00	Feb 2022
Mar 2			\$506.50	Mar 2022
Apr 2	1	9	\$502.50	Apr 2022
May 2			\$471.00	May 2022
Jun 2			\$471.00	Jun 2022
Jul 2			\$471.00	Jul 2022
Aug 2			\$467.00	Aug 2022
Sep 2			\$459.00	Sep 2022
Oct 2	2		\$454.00	Oct 2022
Nov 2	1		\$454.00	Nov 2022
Dec 2			\$447.00	Dec 2022
Jan 2			\$443.00	Jan 2023
Feb 2			\$443.00	Feb 2023

#### Last Month MOI MOI 2021 3 2022 1 2022 2022 1 2022 2022 2022 2022 2022 2022 2 2022 2022 2022 2023 023

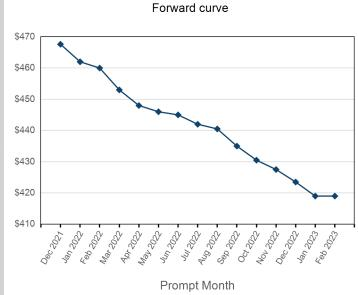
© The London Metal Exchange - An HKEX Company. 10 Finsbury Square, London EC2A 1AJ

### **LME Steel Scrap**

# An HKEX Company

#### Monthly Overview - Dec 2021



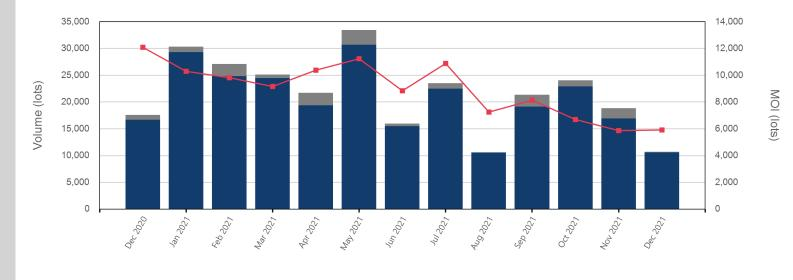


Front Month	
Average	\$465.29
Minimum	\$454.00
Maximum	\$473.00

Volume (Excl UNA) - Dec 2021		
Lots 10,571		
Volume - Dec 2021		
Lots	10,693	
Tonnes	106,930	

Volume - Year To date		
Lots		
Tonnes		

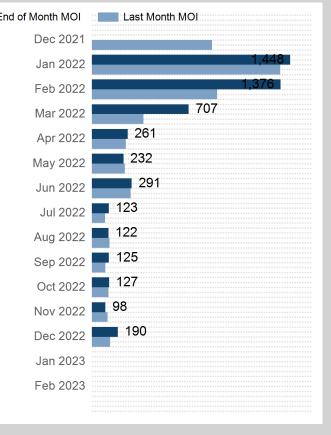




---- Max Futures MOI UNA

	Vo	lume

rompt Month	End of Month - Daily Settlement	Volume	End of Month MOI
Dec 2021	\$467.62	1,369	
Jan 2022	\$462.00	2,684	1,448
Feb 2022	\$460.00	3,205	1,376
Mar 2022	\$453.00	1,785	707
Apr 2022	\$448.00	93	261
May 2022	\$446.00	75	232
Jun 2022	\$445.00	119	291
Jul 2022	\$442.00	221	123
Aug 2022	\$440.50	178	122
Sep 2022	\$435.00	158	125
Oct 2022	\$430.50	165	127
Nov 2022	\$427.50	168	98
Dec 2022	\$423.50	473	190
Jan 2023	\$419.00		
Feb 2023	\$419.00		

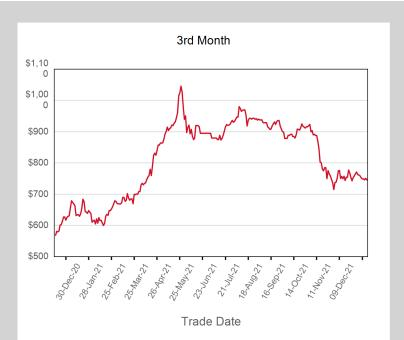


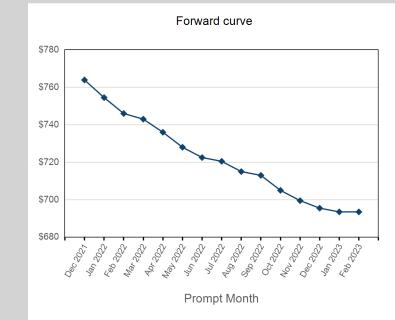
© The London Metal Exchange - An HKEX Company. 10 Finsbury Square, London EC2A 1AJ



## LME Steel HRC FOB China (Argus)

### Monthly Overview - Dec 2021



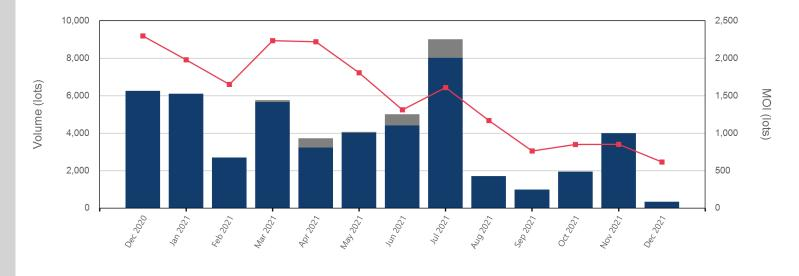


Front Month	
Average	\$765.90
Minimum	\$755.00
Maximum	\$783.00

Volume (Excl UNA) - Dec 2021		
Lots	332	
Volume - Dec 2021		
Lots	332	
Tonnes	3,320	

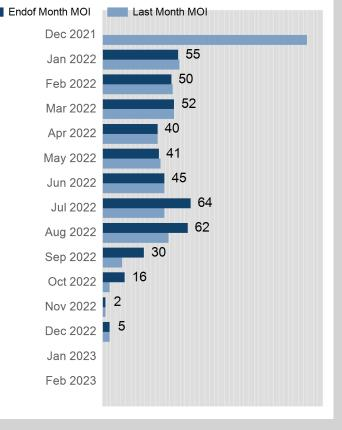
Volume - Year To date		
Lots		
Tonnes		





- Max Futures MOI UNA

Endof Month	Endof Month MOI	Volume	End of Month - Daily Settlement	Prompt Month
Dec		100	\$763.91	Dec 2021
Jan	55	50	\$754.50	Jan 2022
Feb	50	3	\$746.00	Feb 2022
Mar	52		\$743.00	Mar 2022
Apr	40		\$736.00	Apr 2022
Мау	41	43	\$728.00	May 2022
Jun	45		\$722.50	Jun 2022
Jul	64	39	\$720.50	Jul 2022
Aug	62	28	\$715.00	Aug 2022
Sep	30	33	\$713.00	Sep 2022
Oct	16	36	\$705.00	Oct 2022
Nov	2		\$699.50	Nov 2022
Dec	5		\$695.50	Dec 2022
Jan			\$693.50	Jan 2023
Feb			\$693.50	Feb 2023



© The London Metal Exchange - An HKEX Company. 10 Finsbury Square, London EC2A 1AJ

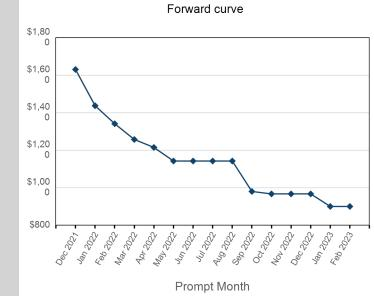
Volume



## LME Steel HRC N. America (Platts)

### Monthly Overview - Dec 2021

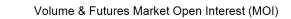


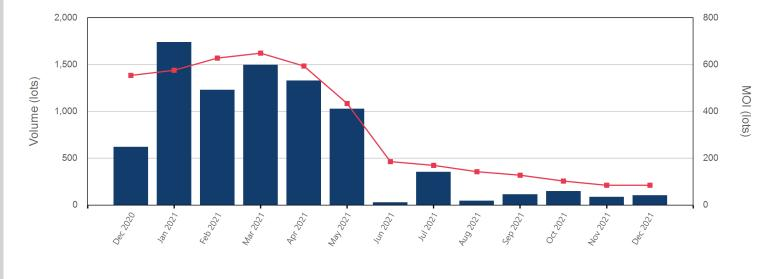


Front Month	
Average	\$1,620.71
Minimum	\$1,585.00
Maximum	\$1,650.00

Volume (Excl UNA) - Dec 2021		
Lots	105	
Volume - Dec 2021		
Lots	105	
Short tons	1,050	

Volume - Year To date		
Lots		
Short tons		





Max Futures MOI UNA

Volume

Prompt Month	End of Month - Daily Settlement	Volume	Endof Month MOI	Endof Month MOI	Last Month MOI
Dec 2021		12		Dec 2021	
Jan 2022	\$1,437.50	36	15	Jan 2022	15
Feb 2022	\$1,341.50	27	10	Feb 2022	10
Mar 2022	\$1,257.50	15	5	Mar 2022	5
Apr 2022	\$1,215.00	15	6	Apr 2022	6
May 2022	\$1,142.50		1	May 2022	1
Jun 2022	\$1,142.50		1	Jun 2022	1
Jul 2022	\$1,142.50			Jul 2022	
Aug 2022	\$1,142.50			Aug 2022	
Sep 2022	\$980.00			Sep 2022	
Oct 2022	\$967.00			Oct 2022	
Nov 2022	\$967.00			Nov 2022	
Dec 2022	\$967.00			Dec 2022	
Jan 2023	\$900.00			Jan 2023	
Feb 2023	\$900.00			Feb 2023	
	1				

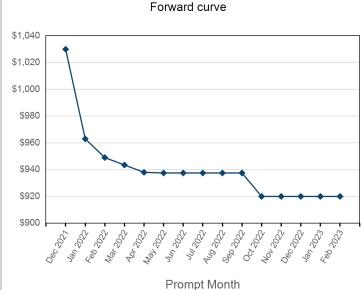
© The London Metal Exchange - An HKEX Company. 10 Finsbury Square, London EC2A 1AJ



## LME Steel HRC NW Europe (Argus

#### Monthly Overview - Dec 2021



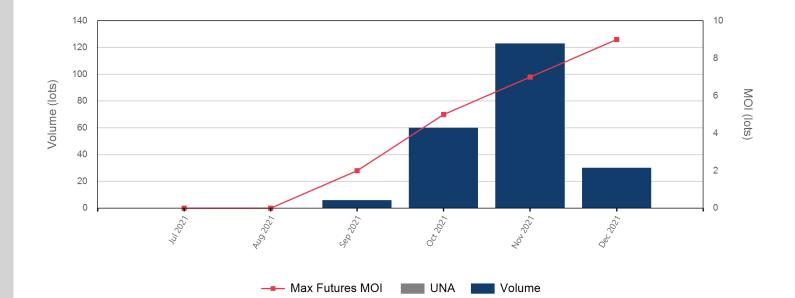


Front Month	
Average	\$1,040.14
Minimum	\$1,029.97
Maximum	\$1,054.00

Volume (Excl UNA) - Dec 2021				
Lots		30		
Volume - Dec 202	I			
Lots		30		
Tonnes		300		

Volume - Year To date				
Lots				
Tonnes				





End of Month -Prompt Month Volume Endof Month MOI Endof Month MOI Last Month MOI Daily Settlement Dec 2021 \$1,029.97 Dec 2021 4 Jan 2022 Jan 2022 \$963.00 18 4 Feb 2022 Feb 2022 \$949.00 6 1 Mar 2022 Mar 2022 \$943.50 1 2 Apr 2022 \$938.00 6 2 Apr 2022 May 2022 May 2022 \$937.50 Jun 2022 \$937.50 Jun 2022 Jul 2022 \$937.50 Jul 2022 \$937.50 Aug 2022 Aug 2022 Sep 2022 \$937.50 Sep 2022 Oct 2022 \$920.00 Oct 2022 Nov 2022 \$920.00 Nov 2022 Dec 2022 \$920.00 Dec 2022 Jan 2023 \$920.00 Jan 2023 Feb 2023 \$920.00 Feb 2023

© The London Metal Exchange - An HKEX Company. 10 Finsbury Square, London EC2A 1AJ