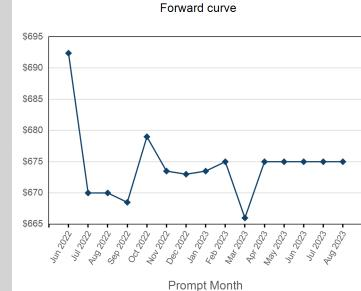
LME Steel Rebar

An HKEX Company

Sid Month



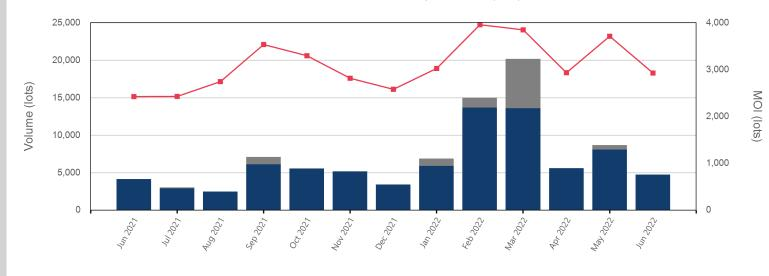
Front Month	
Average	\$704.67
Minimum	\$678.50
Maximum	\$740.00

Monthly Overview - Jun 2022

Volume (Excl UNA	A) - Jun 2022
Lots	4,743
Volume - Jun 202	2
Lots	4,743
Tonnes	47.430

Volume - Year To dat	e
Lots	60,983
Tonnes	609,830

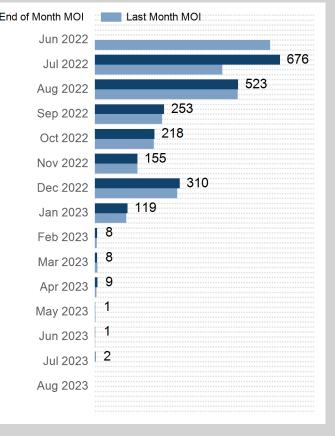




Max Futures MOI UNA

۱.	V	D	lume

ompt Month	End of Month - Daily Settlement	Volume	End of Month MOI
Jun 2022	\$692.38	1,715	
Jul 2022	\$670.00	2,035	676
Aug 2022	\$670.00	528	523
Sep 2022	\$668.50	109	253
Oct 2022	\$679.00	50	218
Nov 2022	\$673.50	90	155
Dec 2022	\$673.00	76	310
Jan 2023	\$673.50	33	119
Feb 2023	\$675.00	11	8
Mar 2023	\$666.00	39	8
Apr 2023	\$675.00	45	9
May 2023	\$675.00	8	1
Jun 2023	\$675.00		1
Jul 2023	\$675.00	4	2
Aug 2023	\$675.00		



© The London Metal Exchange - An HKEX Company. 10 Finsbury Square, London EC2A 1AJ



LME Steel Scrap CFR India (Platts)

Monthly Overview - Jun 2022



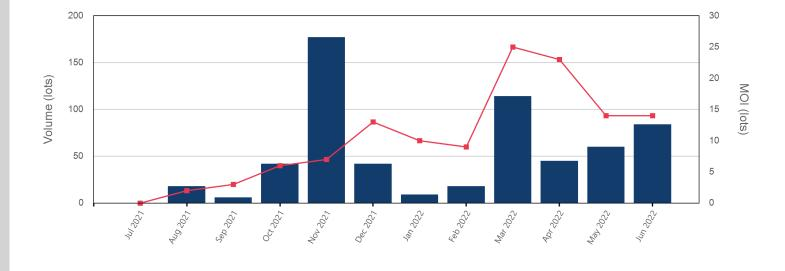
Front Month	
Average	\$481.41
Minimum	\$454.00
Maximum	\$510.00

Volume (Excl Ul	NA) - Jun 2022	
Lots		84
Volume - Jun 20)22	
Lots		84
Tonnes		840

Volume - Year To dat	e
Lots	330
Tonnes	3,300

7





Max Futures MOI UNA

Last Month N	End of Month MOI	hth	End of M MOI	Volume	End of Month - Daily Settlement	Prompt Month
	Jun 2022				\$463.75	Jun 2022
2	Jul 2022	2	9	39	\$470.00	Jul 2022
	Aug 2022	1	9	9	\$470.00	Aug 2022
	Sep 2022	_			\$470.00	Sep 2022
	Oct 2022	7	3	33	\$466.00	Oct 2022
1	Nov 2022	1	3	3	\$466.00	Nov 2022
	Dec 2022	_			\$466.00	Dec 2022
	Jan 2023				\$466.00	Jan 2023
	Feb 2023				\$466.00	Feb 2023
	Mar 2023		_		\$466.00	Mar 2023
	Apr 2023		_		\$466.00	Apr 2023
	May 2023		_		\$466.00	May 2023
	Jun 2023	_			\$466.00	Jun 2023
	Jul 2023	_			\$466.00	Jul 2023
	Aug 2023		_		\$466.00	Aug 2023

© The London Metal Exchange - An HKEX Company. 10 Finsbury Square, London EC2A 1AJ

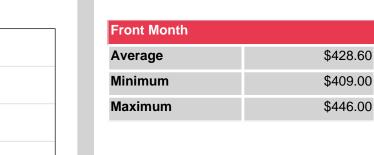
Volume

An HKEX Company

LME Steel Scrap CFR Taiwan (Argus)

Monthly Overview - Jun 2022

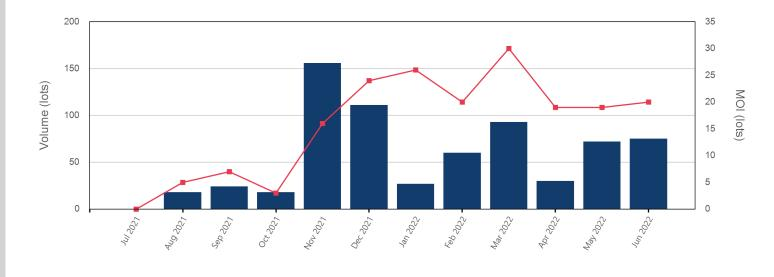




Volume (Excl UNA)	- Jun 2022
Lots	75
Volume - Jun 2022	
Lots	75
Tonnes	750

Volume - Year To da	te
Lots	357
Tonnes	3,570





Volume

8

- Max Futures MOI UNA

Last Month M	End of Month MOI	d of Month	Volume	End of Month - Daily Settlement	Prompt Month
	Jun 2022		12	\$411.53	Jun 2022
	Jul 2022	8	48	\$416.00	Jul 2022
2	Aug 2022	2	3	\$416.00	Aug 2022
2	Sep 2022	2	9	\$416.00	Sep 2022
	Oct 2022	1	3	\$410.00	Oct 2022
	Nov 2022			\$410.00	Nov 2022
	Dec 2022			\$410.00	Dec 2022
	Jan 2023			\$410.00	Jan 2023
	Feb 2023			\$410.00	Feb 2023
	Mar 2023			\$410.00	Mar 2023
	Apr 2023			\$410.00	Apr 2023
	May 2023			\$410.00	May 2023
	Jun 2023			\$410.00	Jun 2023
	Jul 2023			\$410.00	Jul 2023
	Aug 2023			\$410.00	Aug 2023

© The London Metal Exchange - An HKEX Company. 10 Finsbury Square, London EC2A 1AJ

LME Steel Scrap

F An HKEX Company

3rd Month \$700 \$650 \$600 \$550 \$500 \$450 \$400 \$350 \$300 14. Jan. 22 11-Febres T.Mar.22 28. Un.27 28. Un.27 28. U. 29 29. U. 29 20. U. 20 1. Mar. 22 Trade date

Forward curve
\$386
\$384
\$382
\$380
\$378
\$376
\$374
\$372 \$372
Prompt Month

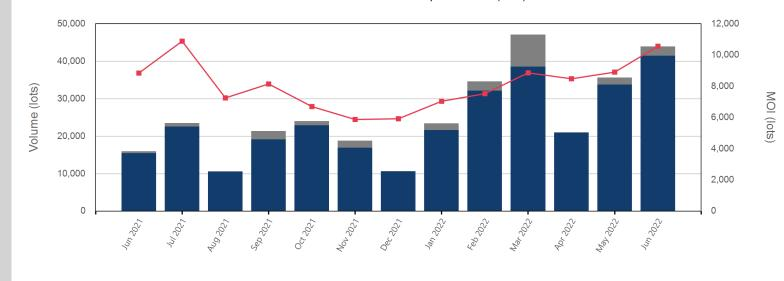
Front Month \$392.10 Average **Minimum** \$368.00 \$440.00 Maximum

Monthly Overview - Jun 2022

Volume (Excl UNA) -	Jun 2022
Lots	41,480
Volume - Jun 2022	
Lots	43,920
Tonnes	439,200

Volume - Year To dat	e
Lots	205,623
Tonnes	2,056,230





— Max Futures MOI

Prompt Month	End of Month - Daily Settlement	Volume	End of Month MOI
Jun 2022	\$373.94	6,065	
Jul 2022	\$375.00	22,964	2,181
Aug 2022	\$380.00	10,333	2,417
Sep 2022	\$380.00	1,883	701
Oct 2022	\$380.00	828	465
Nov 2022	\$380.00	411	437
Dec 2022	\$385.00	473	554
Jan 2023	\$383.50	154	135
Feb 2023	\$381.50	113	141
Mar 2023	\$381.50	132	135
Apr 2023	\$383.50	107	96
May 2023	\$383.50	385	81
Jun 2023	\$383.50	72	80
Jul 2023	\$383.50		
Aug 2023	\$383.50		

UNA

Volume

End of Month MOI Last Month MOI Jun 2022 2,181 Jul 2022 2,417 Aug 2022 701 Sep 2022 465 Oct 2022 437 Nov 2022 554 Dec 2022 135 Jan 2023 141 Feb 2023 📕 135 Mar 2023 📕 96 Apr 2023 May 2023 81 Jun 2023 📕 80 Jul 2023 Aug 2023

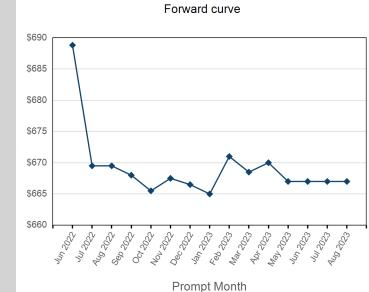
© The London Metal Exchange - An HKEX Company. 10 Finsbury Square, London EC2A 1AJ



LME Steel HRC FOB China (Argus)

Monthly Overview - Jun 2022



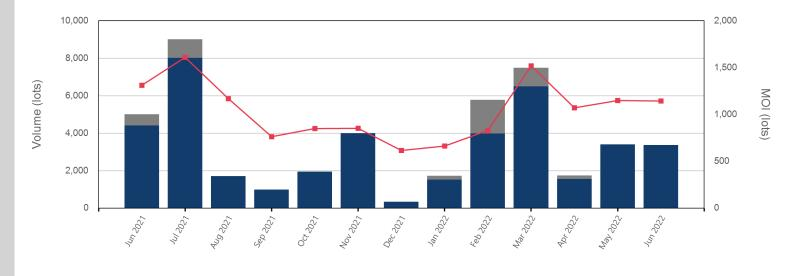


Front Month	
Average	\$712.37
Minimum	\$677.50
Maximum	\$747.00

Volume (Excl Ul	NA) - Jun 2022
Lots	3,368
Volume - Jun 20)22
Lots	3,368
Tonnes	33.680

Volume - Year To dat	te
Lots	23,501
Tonnes	235,010





Max Futures MOI UNA

Volume

327

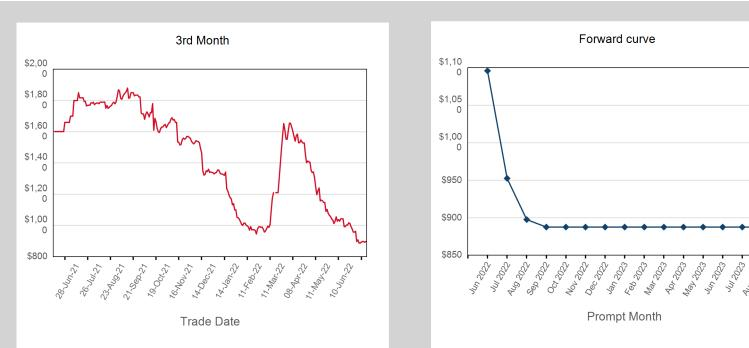
Last Month	Endof Month MOI	Endof Month MOI	Volume	End of Month - Daily Settlement	rompt Month
	Jun 2022		787		Jun 2022
	Jul 2022	327	1,141	\$669.50	Jul 2022
	Aug 2022	225	1,044	\$669.50	Aug 2022
41	Sep 2022	41	59	\$668.00	Sep 2022
34	Oct 2022	34	39	\$665.50	Oct 2022
32	Nov 2022	32	93	\$667.50	Nov 2022
21	Dec 2022	21	78	\$666.50	Dec 2022
11	Jan 2023	11	53	\$665.00	Jan 2023
10	Feb 2023	10	11	\$671.00	Feb 2023
17	Mar 2023	17	15	\$668.50	Mar 2023
14	Apr 2023	14	6	\$670.00	Apr 2023
11	May 2023	11	27	\$667.00	May 2023
3	Jun 2023	3	15	\$667.00	Jun 2023
	Jul 2023			\$667.00	Jul 2023
	Aug 2023			\$667.00	Aug 2023

© The London Metal Exchange - An HKEX Company. 10 Finsbury Square, London EC2A 1AJ



LME Steel HRC N. America (Platts)

Monthly Overview - Jun 2022



Front Month	
Average	\$1,126.73
Minimum	\$1,094.50
Maximum	\$1,197.50

Volume (Excl UNA)	- Jun 2022
Lots	15
Volume - Jun 2022	
Lots	15
Short tons	150

Volume - Year To dat	e
Lots	617
Short tons	6,170



- Max Futures MOI UNA

Prompt Month	End of Month - Daily Settlement	Volume	Endof Month MOI	Endof Month MOI	Las	t Month MOI	
Jun 2022		6		Jun 2022			
Jul 2022	\$952.50		6	Jul 2022			
Aug 2022	\$897.50			Aug 2022			
Sep 2022	\$887.50	9	1	Sep 2022	1		
Oct 2022	\$887.50			Oct 2022			
Nov 2022	\$887.50			Nov 2022			
Dec 2022	\$887.50			Dec 2022			
Jan 2023	\$887.50			Jan 2023			
Feb 2023	\$887.50			Feb 2023			
Mar 2023	\$887.50			Mar 2023			
Apr 2023	\$887.50			Apr 2023			
May 2023	\$887.50			May 2023			
Jun 2023	\$887.50			Jun 2023			
Jul 2023	\$887.50			Jul 2023			
Aug 2023	\$887.50			Aug 2023			

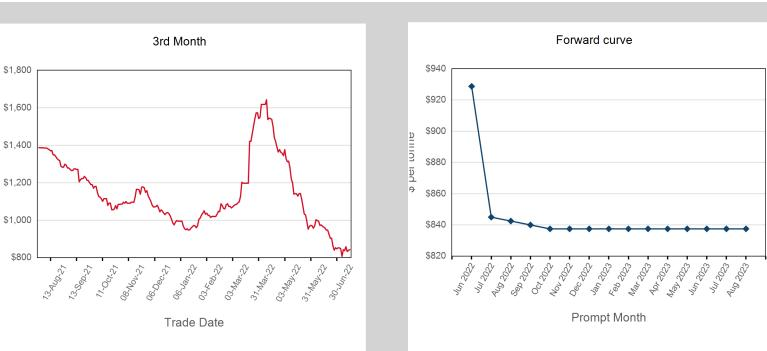
© The London Metal Exchange - An HKEX Company. 10 Finsbury Square, London EC2A 1AJ

Volume



LME Steel HRC NW Europe (Argus

Monthly Overview - Jun 2022

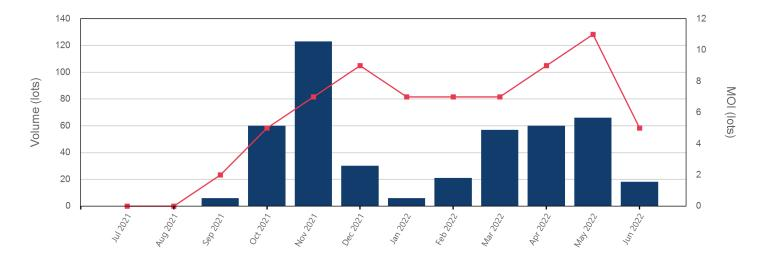


Front Month	
Front Wonth	
Average	\$944.19
Minimum	\$920.00
Maximum	\$988.50

Volume (Excl UNA) - Jun 2022				
Lots		18		
Volume - Jun 2	2022			
Lots		18		
Tonnes		180		

Volume - Year To date			
Lots	228		
Tonnes	2,280		





- Max Futures MOI UNA

rompt Month	End of Month - Daily Settlement	Volume	Endof Month MOI	Endof Month MOI	Last Month MOI	
Jun 2022	\$928.76			Jun 2022		
Jul 2022	\$845.00		1	Jul 2022		1
Aug 2022	\$842.50	9	1	Aug 2022		1
Sep 2022	\$840.00	9	1	Sep 2022		1
Oct 2022	\$837.50			Oct 2022		
Nov 2022	\$837.50			Nov 2022		
Dec 2022	\$837.50			Dec 2022		
Jan 2023	\$837.50			Jan 2023		
Feb 2023	\$837.50			Feb 2023		
Mar 2023	\$837.50			Mar 2023		
Apr 2023	\$837.50			Apr 2023		
May 2023	\$837.50			May 2023		
Jun 2023	\$837.50			Jun 2023		
Jul 2023	\$837.50			Jul 2023		
Aug 2023	\$837.50			Aug 2023		

© The London Metal Exchange - An HKEX Company. 10 Finsbury Square, London EC2A 1AJ

Volume