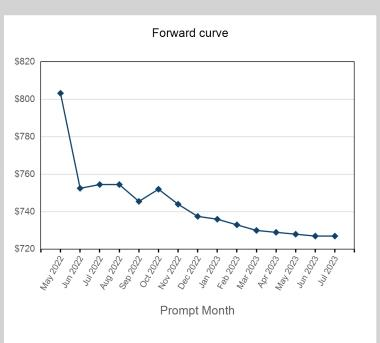
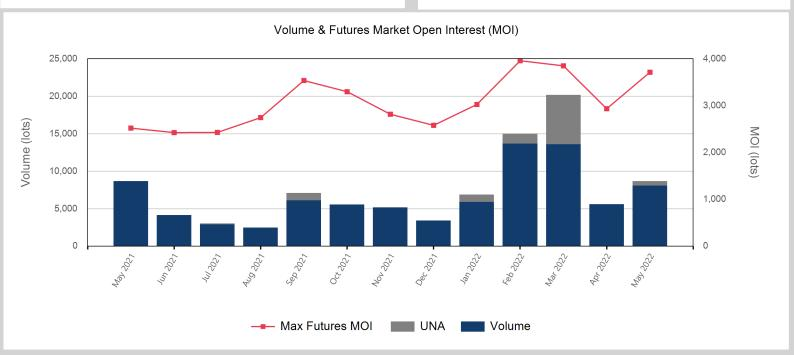


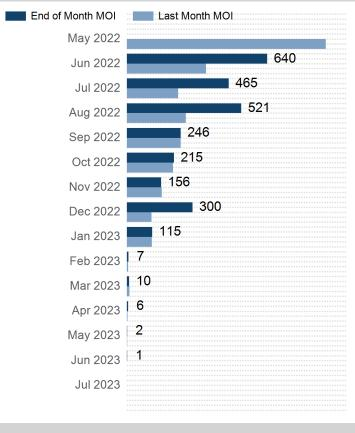


Trade date





Prompt Month	End of Month - Daily Settlement	Volume	End of Month MOI
May 2022	\$803.21	1,396	
Jun 2022	\$752.50	2,169	640
Jul 2022	\$754.50	1,827	465
Aug 2022	\$754.50	1,565	521
Sep 2022	\$745.50	533	246
Oct 2022	\$752.00	116	215
Nov 2022	\$744.00	19	156
Dec 2022	\$737.50	956	300
Jan 2023	\$736.00	6	115
Feb 2023	\$733.00	2	7
Mar 2023	\$730.00	28	10
Apr 2023	\$729.00	12	6
May 2023	\$728.00	8	2
Jun 2023	\$727.00	10	1
Jul 2023	\$727.00		

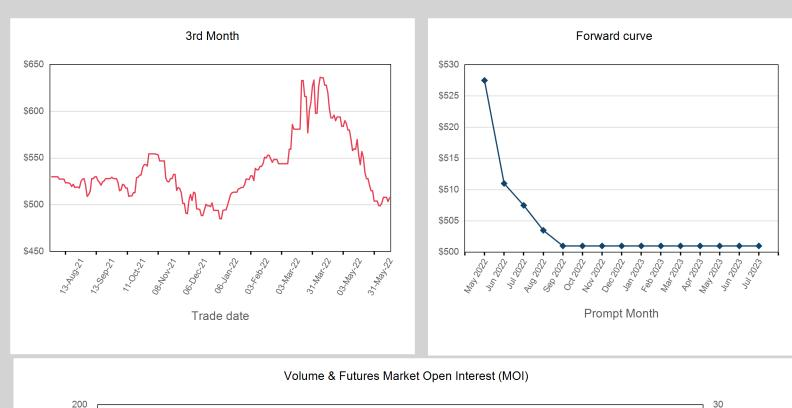


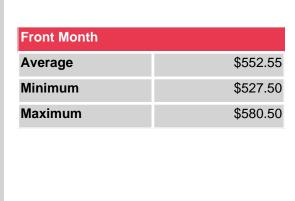
Front Month	
Average	\$812.39
Minimum	\$790.00
Maximum	\$860.50

Volume (Excl UNA) - May 2022						
Lots	8,047					
Volume - May 2022						
Lots	8,647					
Tonnes	86,470					
Volume - Year To date						
Lots	56,240					
Tonnes	562,400					









Volume (Excl UNA) - May 2022				
Lots	60			
Volume - May 2022				
Lots	60			
Tonnes	600			
Volume - Year To dat	e			
Lots	246			
Tonnes	2,460			

					volum	e & Futur	es Market	Open int	erest (MO	'1)				
	200												30	
Volume (lots)	150								,				25 20 15	MOI (lots)
Volum	50												5	ots)
	U	100 July 2021	469-2027	500 2027	- Max F		101	Coo _k , when the second secon	Volu	ume	40,-40,-	~ ~ ~ ~ ~ ~ ~ ~ ~ ~ ~ ~ ~ ~ ~ ~ ~ ~ ~		

Prompt Month	End of Month - Daily Settlement	Volume	End of Month MOI
May 2022	\$527.50	15	
Jun 2022	\$511.00	18	3
Jul 2022	\$507.50	15	1
Aug 2022	\$503.50		
Sep 2022	\$501.00	12	
Oct 2022	\$501.00		2
Nov 2022	\$501.00		1
Dec 2022	\$501.00		
Jan 2023	\$501.00		
Feb 2023	\$501.00		
Mar 2023	\$501.00		
Apr 2023	\$501.00		
May 2023	\$501.00		
Jun 2023	\$501.00		
Jul 2023	\$501.00		

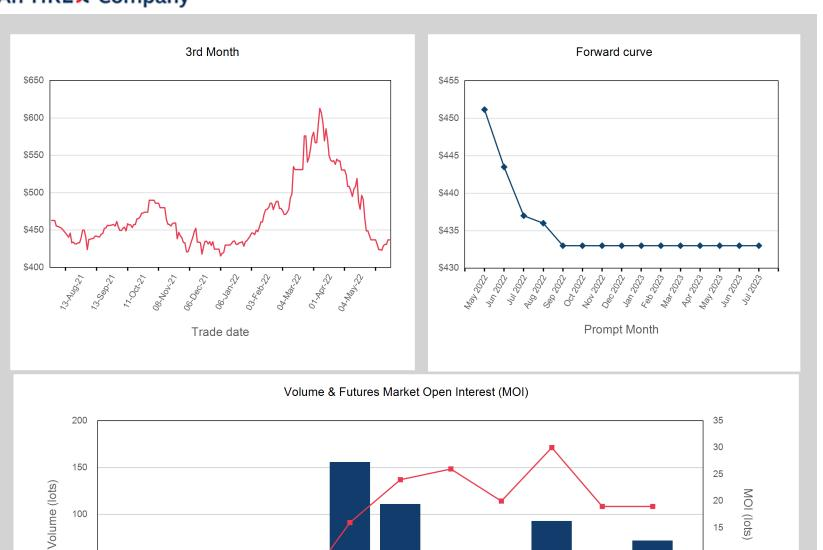
End of Month MOI	Last Month MOI
May 2022	
Jun 2022	3
Jul 2022	
Aug 2022	
Sep 2022	
Oct 2022	2
Nov 2022	1
Dec 2022	
Jan 2023	
Feb 2023	
Mar 2023	
Apr 2023	
May 2023	
Jun 2023	
Jul 2023	

The information contained within this presentation is for illustrative and educational purposes only and should not be relied upon in making any investment decision. The past performance of any commodity, derivative or other product referred to in the presentation cannot be relied upon as a guide to its future performance. Whilst every effort has been made to ensure the information is up-to-date and correct, the LME cannot guarantee that it is completely accurate and free from human error. The information is published "as is" without any warranty of any kind, express or implied, as to accuracy of the information and the LME shall not be liable for any losses or damage that may result from use of the presentation as a consequence of any inaccuracies in, or any omissions from, the information which it may contain. The information may not be reproduced, distributed or transmitted to any other person or incorporated in any way into another publication or other material.





50



0	¹		Mov-2027	1911/2023	F66-60-5	Ms. 2022	46, 2022	My 2022	0	
		—— Max	Futures MOI	UNA	Volun	me				
Prompt Month	End of Month - Daily Settlement	Volume	End of Month MOI	_	End of Mont	h MOI	Last	Month MOI		
May 2022	\$451.16	9			May	/ 2022				
Jun 2022	\$443.50	36	4		Jur	1 2022		4		
Jul 2022	\$437.00	21	g		Ju	1 2022				9
Aug 2022	\$436.00		1		Aug	2022	1			
Sep 2022	\$433.00	6	1		Sep	2022	1			
Oct 2022	\$433.00				Oc	t 2022				
Nov 2022	\$433.00				Nov	/ 2022				
Dec 2022	\$433.00				Dec	2022				
Jan 2023	\$433.00				Jar	1 2023				
Feb 2023	\$433.00				Feb	2023				
Mar 2023	\$433.00				Mai	r 2023				
Apr 2023	\$433.00				Арі	r 2023				
May 2023	\$433.00				May	/ 2023				
Jun 2023	\$433.00				Jur	1 2023 :::				
Jul 2023	\$433.00				Ju	12023				

Front Month	
Average	\$460.27
Minimum	\$444.00
Maximum	\$504.00

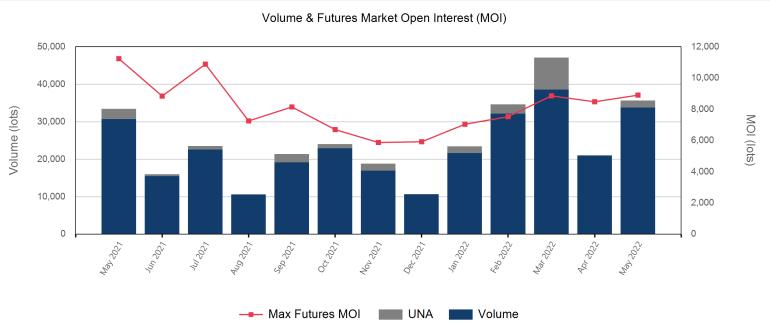
Volume (Excl UNA) -	Volume (Excl UNA) - May 2022				
Lots	72				
Volume - May 2022					
Lots	72				
Tonnes	720				
Volume - Year To dat	te				
Lots	282				
Tonnes	2,820				

15 10

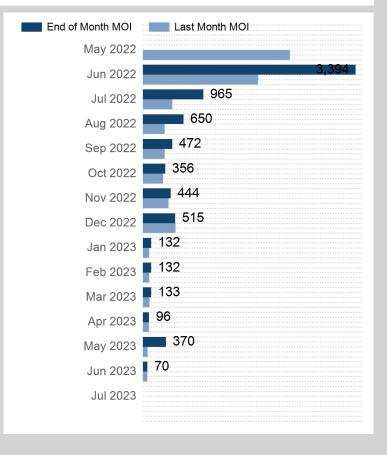








Prompt Month	End of Month - Daily Settlement	Volume	End of Month MOI
May 2022	\$483.67	5,082	
Jun 2022	\$450.00	12,113	3,394
Jul 2022	\$452.00	8,111	965
Aug 2022	\$457.00	6,211	650
Sep 2022	\$449.50	1,232	472
Oct 2022	\$455.00	513	356
Nov 2022	\$451.00	466	444
Dec 2022	\$449.00	918	515
Jan 2023	\$447.50	88	132
Feb 2023	\$445.00	96	132
Mar 2023	\$444.00	59	133
Apr 2023	\$443.00	162	96
May 2023	\$442.50	404	370
Jun 2023	\$441.00	158	70
Jul 2023	\$441.00		



Front Month	
Average	\$494.13
Minimum	\$475.50
Maximum	\$534.50

Volume (Excl UNA) - May 2022	
Lots	33,703
Volume - May 2022	
Lots	35,613
Tonnes	356,130
Volume - Year To date	
Lots	161,703
Tonnes	1,617,030

Front Month

Average

Minimum

Maximum

Lots

Tonnes



\$757.92

\$742.00

\$804.50

3,404

34,040



Dec 2022

Jan 2023

Feb 2023

Mar 2023

Apr 2023

May 2023

Jun 2023

Jul 2023

\$742.00

\$739.50

\$734.00

\$734.00

\$734.00

\$734.00

\$734.00

\$734.00

24

24

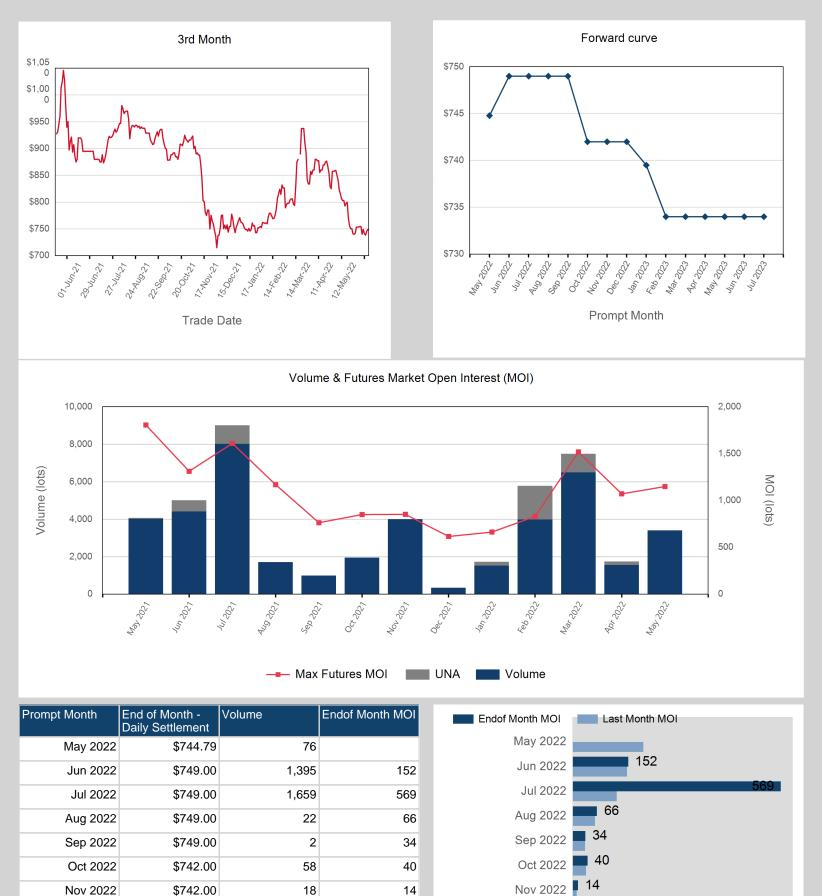
10

37

23

43

13



9

9

14

17

14

11

3

Volume (Excl UNA) - May 202	22
Volume (Excl UNA) - May 202	3,404

Volume - Year To date	
Lots	20,133
Tonnes	201,330

© The London Metal Exchange - An HKEX Company. 10 Finsbury Square, London EC2A 1AJ

Dec 2022

Jan 2023

Feb 2023

Mar 2023

Apr 2023 14

May 2023 I 11

Jun 2023 | 3

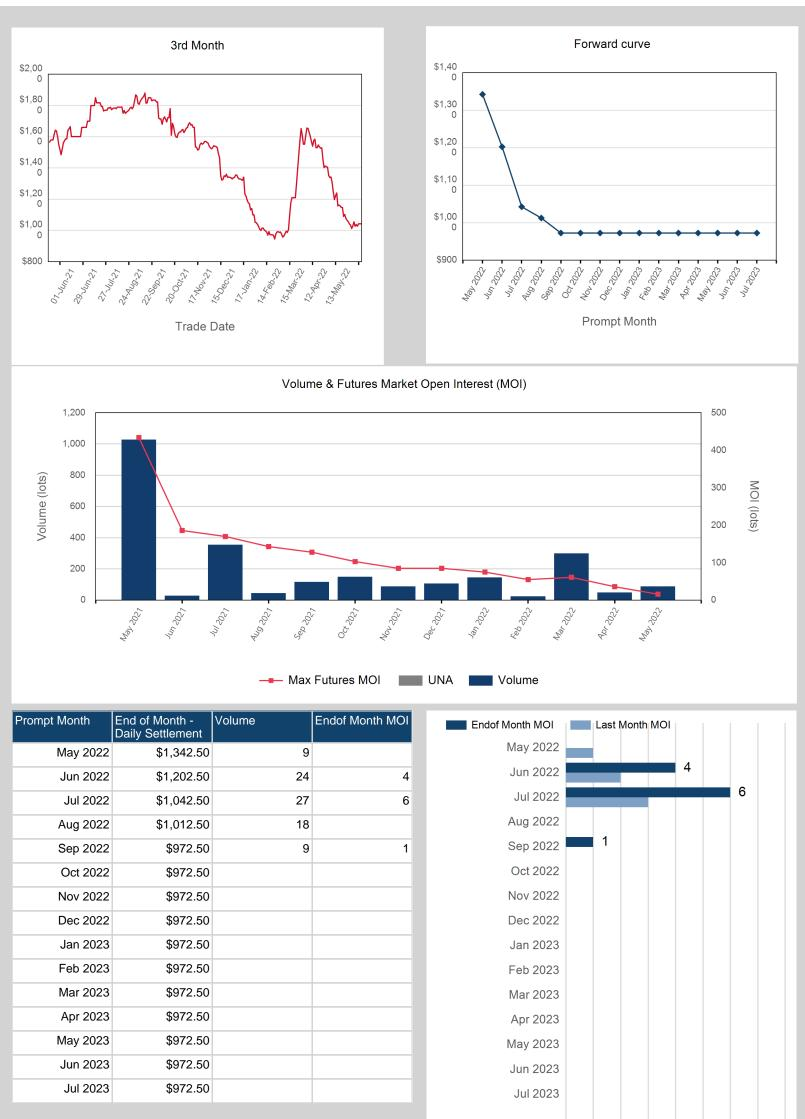
Jul 2023

9

17





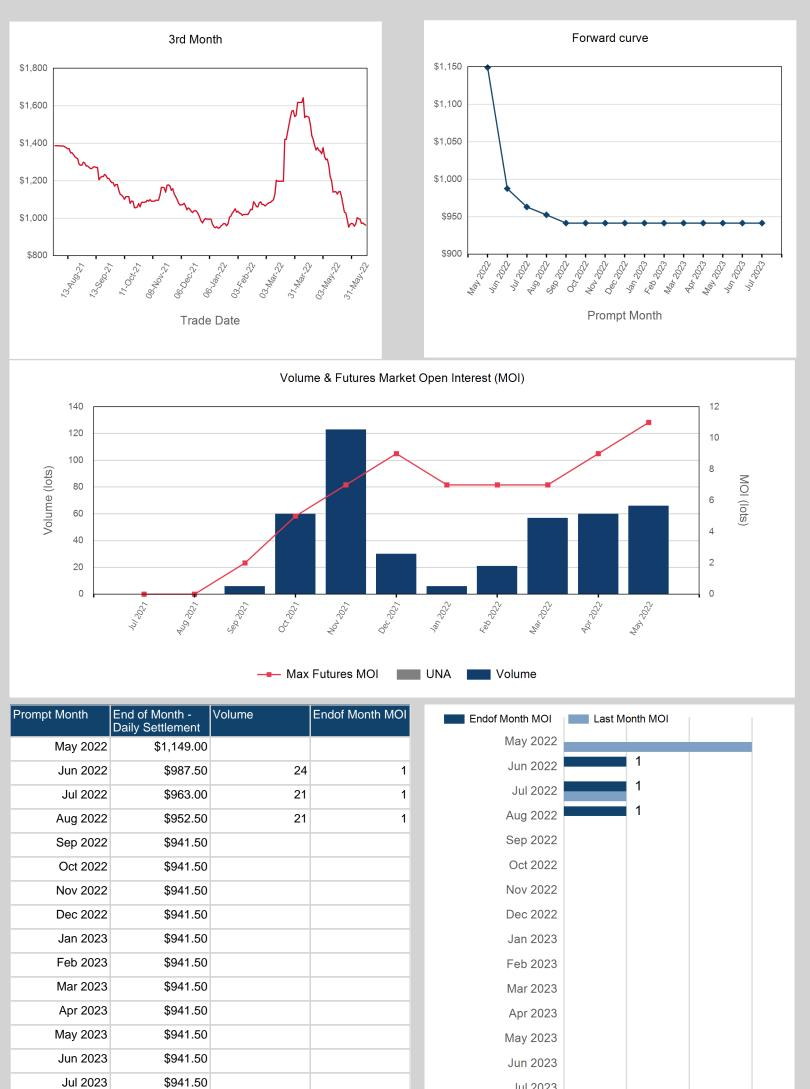


Front Month	
Average	\$1,367.74
Minimum	\$1,342.50
Maximum	\$1,397.50

Volume (Excl UNA) - May 2022		
Lots	87	
Volume - May 2022		
Lots	87	
Short tons	870	
Volume - Year To date		
Lots	602	
Short tons	6.020	







Front Month	
Average	\$1,171.64
Minimum	\$1,149.00
Maximum	\$1,259.50

Volume (Excl UNA) - May 2022	
Lots	66
Volume - May 2022	
Lots	66
Tonnes	660
Volume - Year To date	
Lots	210
Tonnes	2 100