

3rd Month

Trade date

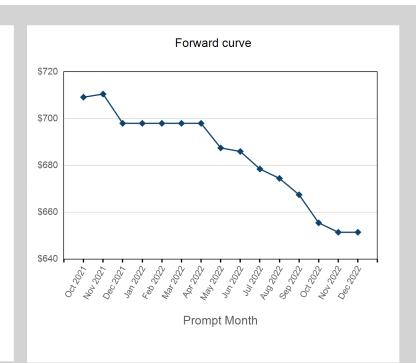


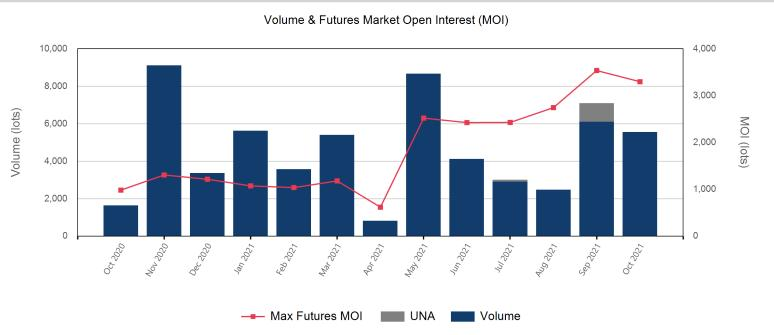
\$800

\$700

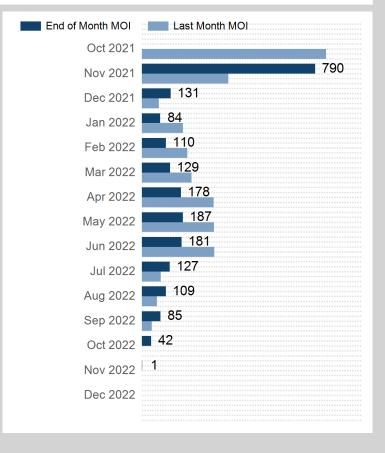
\$600

\$500





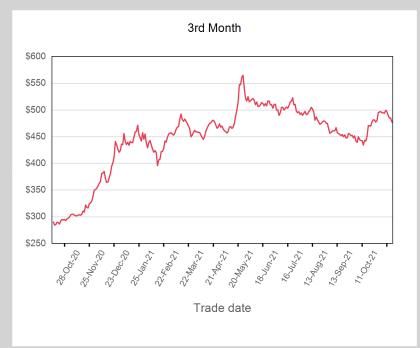
Prompt Month	End of Month - Daily Settlement	Volume	End of Month MOI
Oct 2021	\$709.17	430	
Nov 2021	\$710.50	1,465	790
Dec 2021	\$698.00	142	131
Jan 2022	\$698.00	331	84
Feb 2022	\$698.00	328	110
Mar 2022	\$698.00	315	129
Apr 2022	\$698.00	700	178
May 2022	\$687.50	771	187
Jun 2022	\$686.00	703	181
Jul 2022	\$678.50	104	127
Aug 2022	\$674.50	83	109
Sep 2022	\$667.50	80	85
Oct 2022	\$655.50	98	42
Nov 2022	\$651.50	3	1
Dec 2022	\$651.50		

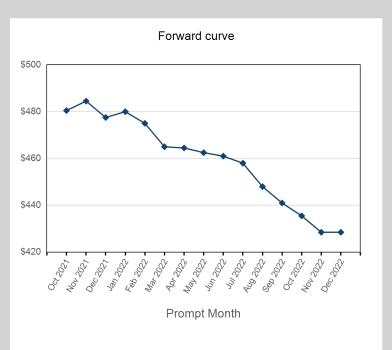


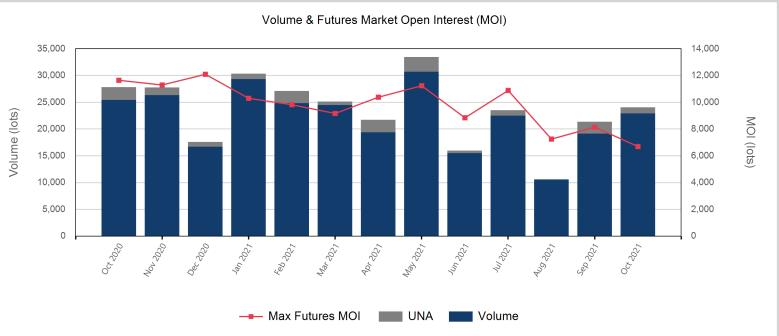
Front Month	
Average	\$707.48
Minimum	\$681.00
Maximum	\$727.50

Volume (Excl UNA) - Oct 2021		
Lots	5,553	
Volume - Oct 2021		
Lots	5,553	
Tonnes	55,530	
Volume - Year To date		
Lots	46,277	
Tonnes	462,770	

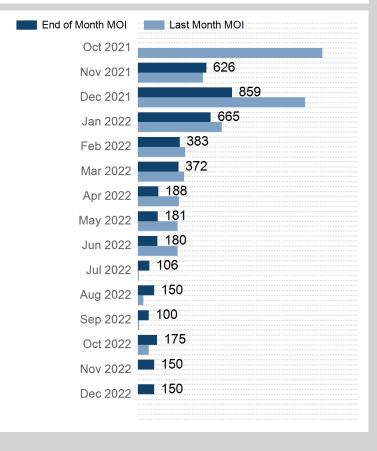






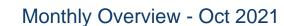


Prompt Month	End of Month - Daily Settlement	Volume	End of Month MOI
Oct 2021	\$480.46	718	
Nov 2021	\$484.50	2,229	626
Dec 2021	\$477.50	10,142	859
Jan 2022	\$480.00	3,694	665
Feb 2022	\$475.00	1,674	383
Mar 2022	\$465.00	665	372
Apr 2022	\$464.50	698	188
May 2022	\$462.50	746	181
Jun 2022	\$461.00	690	180
Jul 2022	\$458.00	459	106
Aug 2022	\$448.00	450	150
Sep 2022	\$441.00	450	100
Oct 2022	\$435.50	502	175
Nov 2022	\$428.50	450	150
Dec 2022	\$428.50	450	150



Front Month	
Average	\$473.88
Minimum	\$450.00
Maximum	\$483.50

Volume (Excl UNA) - Oct 2021		
Lots	22,905	
Volume - Oct 2021		
Lots	24,017	
Tonnes	240,170	
Volume - Year To date		
Lots	232,973	
Tonnes	2,329,730	





Aug 2022

Sep 2022

Oct 2022

Nov 2022

Dec 2022

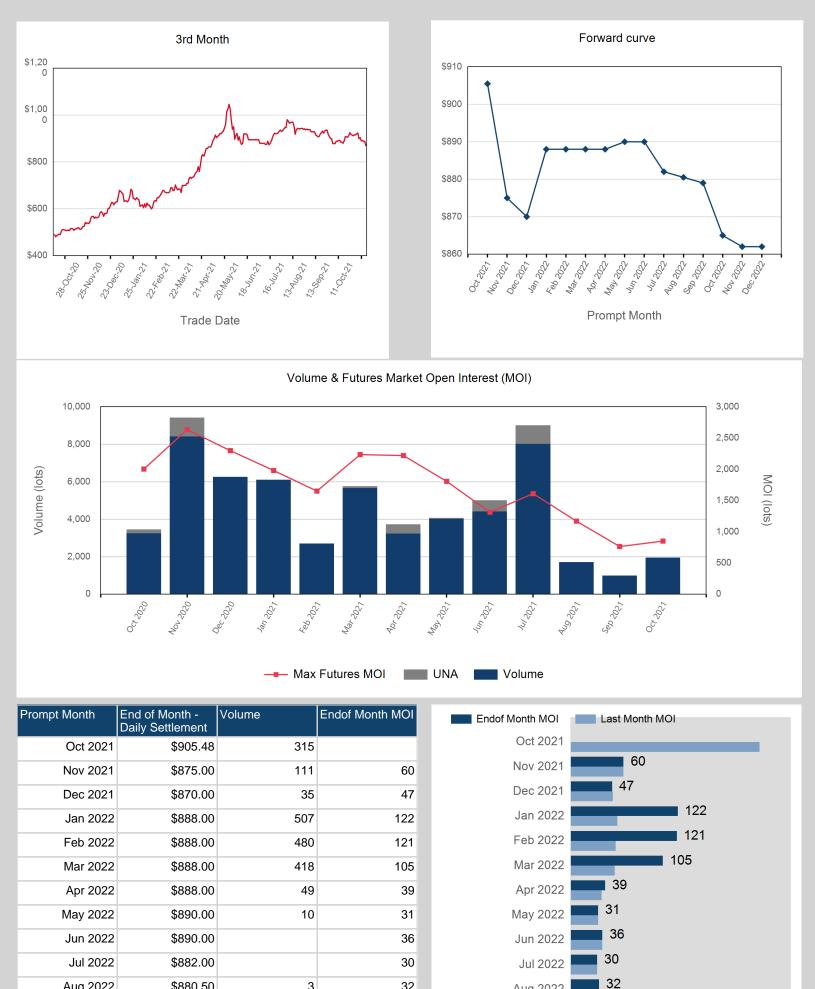
\$880.50

\$879.00

\$865.00

\$862.00

\$862.00



3

12

32

3

Front Month	
Average	\$909.67
Minimum	\$895.00
Maximum	\$920.00

Volume (Excl UNA) - Oct 2021		
Lots	1,940	
Volume - Oct 2021		
Lots	1,940	
Tonnes	19,400	
Volume - Year To date		
Lots	40,999	
Tonnes	409,990	

# © The London Metal Exchange - An HKEX Company. 10 Finsbury Square, London EC2A 1AJ

Aug 2022

Sep 2022

Oct 2022

Nov 2022

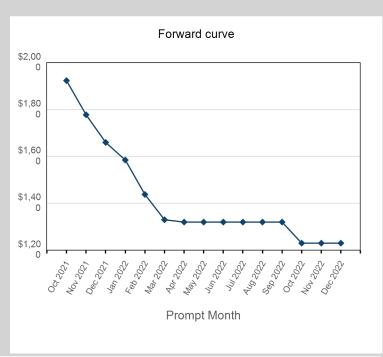
Dec 2022

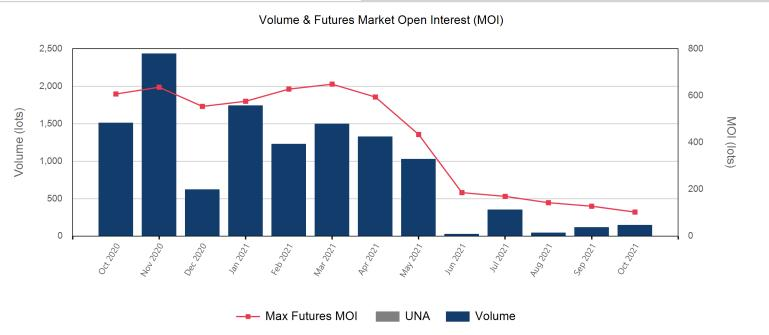
3



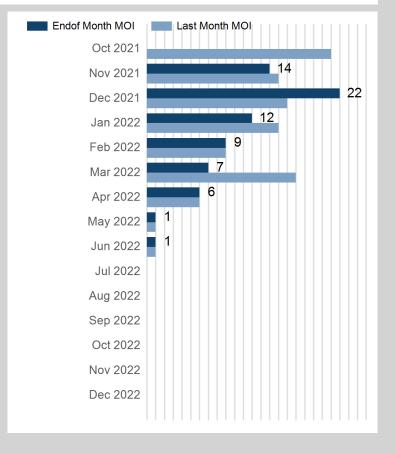






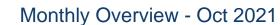


Prompt Month	End of Month - Daily Settlement	Volume	Endof Month MOI
Oct 2021	\$1,924.00	36	
Nov 2021	\$1,778.00	27	14
Dec 2021	\$1,660.00	30	22
Jan 2022	\$1,585.00	35	12
Feb 2022	\$1,438.00		9
Mar 2022	\$1,330.00	20	7
Apr 2022	\$1,320.00		6
May 2022	\$1,320.00		1
Jun 2022	\$1,320.00		1
Jul 2022	\$1,320.00		
Aug 2022	\$1,320.00		
Sep 2022	\$1,320.00		
Oct 2022	\$1,230.00		
Nov 2022	\$1,230.00		
Dec 2022	\$1,230.00		



Front Month	
Average	\$1,909.95
Minimum	\$1,885.00
Maximum	\$1,928.00

Volume (Excl UNA) - Oct 2021		
Lots	148	
Volume - Oct 2021		
Lots	148	
Short tons	1,480	
Volume - Year To date		
Lots	7,515	
Short tons	75,150	





May 2022

Jun 2022

Jul 2022

Aug 2022

Sep 2022

Oct 2022

Nov 2022

Dec 2022

\$1,020.50

\$990.00

\$990.00

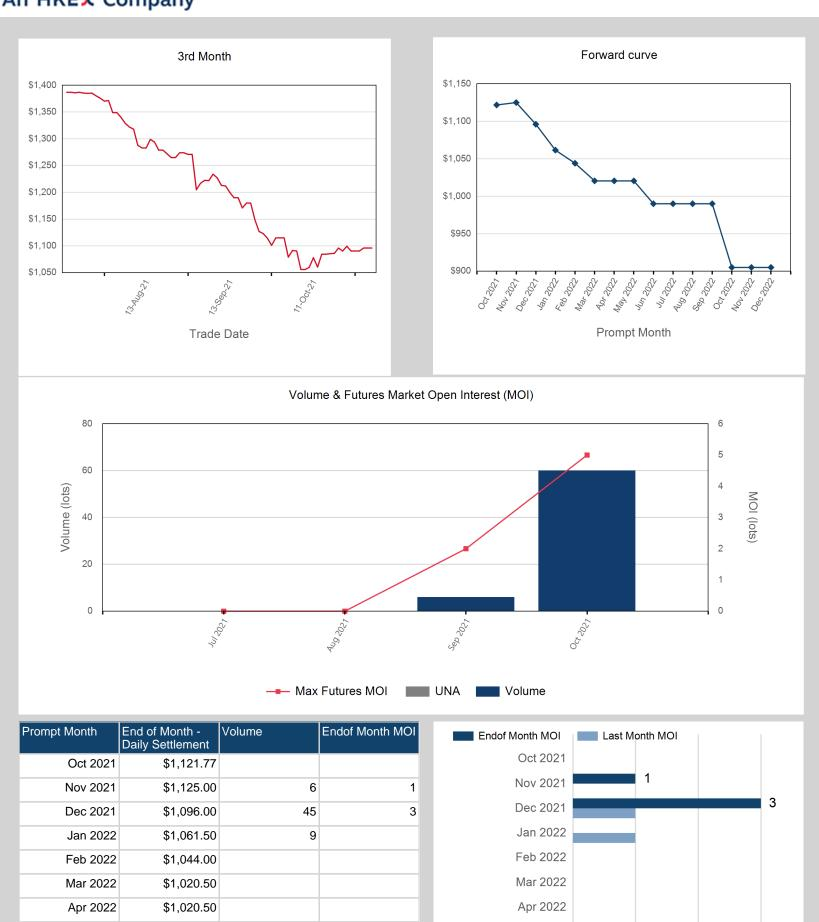
\$990.00

\$990.00

\$905.00

\$905.00

\$905.00



Front Month	
Average	\$1,144.70
Minimum	\$1,121.77
Maximum	\$1,157.00

Volume (Excl UNA) - Oct 2021			
Lots	60		
Volume - Oct 2021			
Lots	60		
Tonnes	600		
Volume - Year To date			
Lots	66		
Tonnes	660		

# © The London Metal Exchange - An HKEX Company. 10 Finsbury Square, London EC2A 1AJ

May 2022

Jun 2022

Jul 2022

Aug 2022

Sep 2022

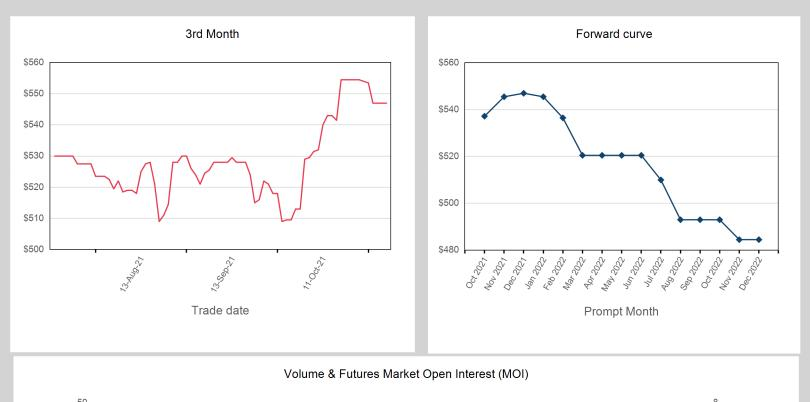
Oct 2022

Nov 2022

Dec 2022









Volume (Excl UNA) - Oct 2021			
Lots	42		
Volume - Oct 2021			
Lots	42		
Tonnes	420		
Volume - Year To date			
Lots	66		
Tonnes	660		

			Volume & Futures Ma	rket Open Interest (MC	OI)		
	50					3	3
	40				<b>_</b>	6	3
(lots)	30						MO
Volume (lots)	20						MOI (lots)
>	10					2	2
	0						)
		M/8027	44.9.20.2.7.	Se 2027.	1200 to		
		-	■ Max Futures MOI	UNA Vol	ume		

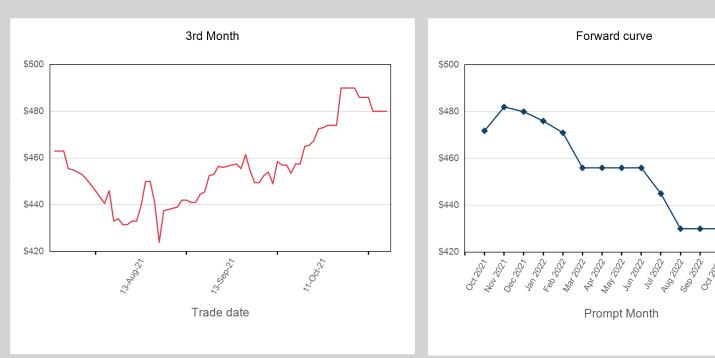
Prompt Month	End of Month - Daily Settlement	Volume	End of Month MOI
Oct 2021	\$537.20	3	
Nov 2021	\$545.50	36	1
Dec 2021	\$547.00		
Jan 2022	\$545.50		
Feb 2022	\$536.50		
Mar 2022	\$520.50		
Apr 2022	\$520.50		
May 2022	\$520.50		
Jun 2022	\$520.50		
Jul 2022	\$510.00		
Aug 2022	\$493.00		
Sep 2022	\$493.00		
Oct 2022	\$493.00		2
Nov 2022	\$484.50	3	1
Dec 2022	\$484.50		

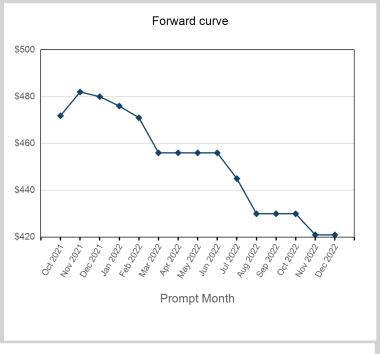
End of Month MOI	Last Month MOI
Oct 2021	
Nov 2021	1
Dec 2021	
Jan 2022	
Feb 2022	
Mar 2022	
Apr 2022	
May 2022	
Jun 2022	
Jul 2022	
Aug 2022	
Sep 2022	
Oct 2022	2
Nov 2022	1
Dec 2022	

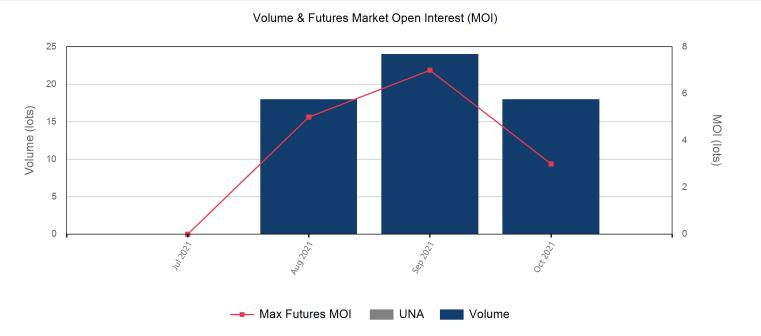
End of Month MOI











Prompt Month	End of Month - Daily Settlement	Volume	End of Month MOI
Oct 2021	\$471.81		
Nov 2021	\$482.00	18	
Dec 2021	\$480.00		
Jan 2022	\$476.00		
Feb 2022	\$471.00		
Mar 2022	\$456.00		
Apr 2022	\$456.00		
May 2022	\$456.00		
Jun 2022	\$456.00		
Jul 2022	\$445.00		
Aug 2022	\$430.00		
Sep 2022	\$430.00		
Oct 2022	\$430.00		
Nov 2022	\$421.00		
Dec 2022	\$421.00		

End of Month MOI	Last Month MOI
Oct 2021	
Nov 2021	
Dec 2021	
Jan 2022	
Feb 2022	
Mar 2022	
Apr 2022	
May 2022	
Jun 2022	
Jul 2022	
Aug 2022	
Sep 2022	
Oct 2022	
Nov 2022	
Dec 2022	

Front Month	
Average	\$469.09
Minimum	\$460.00
Maximum	\$481.50

Volume (Excl UNA) - Oct 2021			
Lots	18		
Volume - Oct 2021			
Lots	18		
Tonnes	180		
Volume - Year To date			
Lots	60		
Tonnes	600		